

5959 Topanga Cyn Blvd. 110 Woodland Hills, CA 91367 | 818-347-9400 | www.niu-college.com

SCHOOL PERFORMANCE FACT SHEET CALENDAR YEARS 2019 & 2020

Advanced HVAC Technician - 220 Hours

On-Time Completion Rates (Graduation Rates) Includes

data for the two calendar years prior to reporting.

Calendar Year	Number of Students Who Began the Program	Students Available for Graduation	Number of On- Time Graduates	On-Time Completion Rate
2019	0	0	0	0
2020	0	0	0	0

Student's Init	ials:	Date:
Initial only aft	ter you have ha	d sufficient time to read and understand the information.

150% TABLE OPTIONAL \

Students Completing Within 150% of the Published Program Length

Calendar Year	Number of Students Who Began the	Students Available for	150% Graduates	150% Completion Rate
2019	Program	Graduation	0	0
	0	0	0	0
2020	0	0	U	0
**20XX				
**20XY				

^{**}Included if the program is more than one year in length.

Student's Initials	: Date:	
Initial only after y	ou have had sufficient time t	o read and understand the information.

Published: January 1, 2020

Page 1 of 9



5959 Topanga Cyn Blvd. 110 Woodland Hills, CA 91367 | 818-347-9400 | www.niu-college.com

Job Placement Rates (includes data for the two calendar years prior to reporting)

Calendar	Number of	Number of	Graduates	Graduates	Placement Rate %
Year	Students	Graduates	Available for	Employed in the	• •
	Who		Employment	Field	Field
	Began				
	Program				
2019	0	0	0	0	0
2020	0	0	0	0	0

You may obtain from the institution a list of the employment positions determined to be in the field for which a student received education and training. For more information, please contact NIU College at 818-347-9400.

Gainfully Employed Categories (includes data for the two calendar years prior to reporting)

Part-Time vs. Full-Time Employment

Calendar Year	Graduate Employed in the Field 20-29 Hours Per Week	Graduates Employed in the Field at Least 30 Hours Per Week	Total Graduates Employed in the Field
2019	0	0	0
2020	0	0	0

Single Position vs. Concurrent Aggregated Position

Calendar Year	Graduates Employed in the Field in a Single Position	Graduates Employed in the Field in Concurrent Aggregated Positions	Total Graduates Employed in the Field
2019	0	0	0
2020	0	0	0

Published: January 1, 2020

Page 2 of 9



5959 Topanga Cyn Blvd. 110 Woodland Hills, CA 91367 | 818-347-9400 | www.niu-college.com

Self-Employed / Freelance Positions

Calendar Year	Graduates Employed who are Self- Employed or Working Freelance	Total Graduates Employed in the Field
2019	0	0
2020	0	0

Institutional Employment

Calendar Year	Graduates Employed in the Field who are Employed by the Institution, an Employer Owned by the Institution, or an Employer who Shares Ownership with the Institution.	Total Graduates Employed in the Field
2019	0	0
2020	0	0

Student's	Initials	:: Date	
Initial only	after y	ou have had su	ficient time to read and understand the information.

IF the majority of graduates from this program obtain jobs in self-employment or freelance work add:

This program may result in freelance or self-employment.

- The work available to graduates of this program is usually for freelance or self-employment.
- This type of work may not be consistent.
- The period of employment can range from one day to weeks to several months.
- Hours worked in a day or week may be more or less than the traditional 8 hour work day or 40 hour work week.
- You can expect to spend unpaid time expanding your networks, advertising, promoting your services, or honing your skills.
- Once graduates begin to work freelance or are self-employed, they will be asked to provide documentation that they are employed as such so that they may be counted as placed for our job placement records.
- Students initialing this disclosure understand that either a majority or all of this school's graduates are employed in this manner and understand what comprises this work style.

Student's Initials:	Date:			
Only initial after y	ou have had sufficient t	ime to read and	understand the	information.

Published: January 1, 2020

Page 3 of 9



5959 Topanga Cyn Blvd. 110 Woodland Hills, CA 91367 | 818-347-9400 | www.niu-college.com

License Examination Passage Rates (includes data for the two calendar years prior to reporting)

First Available Exam Date	Date Exam Results Announced	Number of Graduates in Calendar Year	Number of Graduates Taking Exam	Number Who Passed Exam		Passage Rate
		N/A	N/A	N/A	N/A	N/A
		N/A	N/A	N/A	N/A	N/A

Licensure examination passage data is not available from the state agency administering the examination. We are unable to collect date from graduates.

Student's Initials:	Date:	
Initial only after you	have had sufficien	nt time to read and understand the information.

OR

Calendar Year	Number of Graduates in	Number of Graduates	Number Who Passed First	Number Who Failed First	Passage Rate
	Calendar Year	Taking Exam	Available Exam Exam	Available Exam	
2019	0	0	0	0	0
2020	0	0	0	0	0

Licensure examination passage data is not available from the state agency administering the examination. We are unable to collect date from graduates.

Student's Initials:	: Date:	
Initial only after y	ou have had sufficient time	to read and understand the information.

Published: January 1, 2020

Page 4 of 9



5959 Topanga Cyn Blvd. 110 Woodland Hills, CA 91367 | 818-347-9400 | www.niu-college.com

Salary and Wage Information (includes data for the two calendar years prior to reporting)

Annual salary and wages reported for graduates employed in the field.

Calendar Year	Graduates Available for Employment	Graduates Employed in Field	\$20,001 - \$25,000	•	•	•	No Salary Information Reported
2019	0	0	0	0	0	0	0
2020	0	0	0	0	0	0	0

A list of sources used to substantiate salary disclosures is available from the school.

Student's Initials:	Date:
Initial only after you ha	e had sufficient time to read and understand the information.
	Cost of Educational Program
	n for students completing on-time in 2020: \$12,993.00 Additional charges im is not completed on-time.
	Date:e had sufficient time to read and understand the information.

Federal Student Loan Debt

7.3	0	0	0
Education. ¹			program.
Department of	for this program.	loans at this institution.	loans to pay for this
the United State	student loans to pay	took out federal student	federal student
rate, as reported by	2020 receiving federal	of 2020 graduates who	who took out
year cohort default	enrolled students in	federal student loan debt	graduates in 2020
Most recent three	The percentage of	The average amount of	The percentage of

¹The percentage of students who defaulted on their federal student loans is called the Cohort Default Rate (CDR). It shows the percentage of this school's students who were more than 270 days (9 months) behind on their federal student loans within three years of when the first payment was due. This is the most recent CDR reported by the U.S. Department of Education.

Published: January 1, 2020

Page 5 of 9



5959 Topanga Cyn Blvd. 110 Woodland Hills, CA 91367 | 818-347-9400 | www.niu-college.com

Student's Initials:	Date:		
Initial only after you have h	ad sufficient time to read and un	derstand the information.	
	J	nt loans. This institution does not meet the participate in federal student aid programs.	U.S.
Student's Initials	Data		
Initial only after you have h	_Date: ad sufficient time to read and un	nderstand the information.	
	placement rates, starting salaries,	ary Education. Regardless of any information or license exam passage rates, this fact she	-
may be directed to the Bure	au for Private Postsecondary Edu	hat have not been satisfactorily answered by cation at 2535 Capitol Oaks Drive, Suite 400 370-7589 or by fax (916) 263-1897.	
Student Name - Print			
Student Signature		Date	
School Official		 Date	

Published: January 1, 2020

Page 6 of 9

NIU

NIU COLLEGE

5959 Topanga Cyn Blvd. 110 Woodland Hills, CA 91367 | 818-347-9400 | www.niu-college.com

Definitions

- "Number of Students Who Began the Program" means the number of students who began a program who were scheduled to complete the program within 100% of the published program length within the reporting calendar year and excludes all students who cancelled during the cancellation period.
- "Students Available for Graduation" is the number of students who began the program minus the number of students who have died, been incarcerated, or been called to active military duty.
- "Number of On-time Graduates" is the number of students who completed the program within 100% of the published program length within the reporting calendar year.
- "On-time Completion Rate" is the number of on-time graduates divided by the number of students available for graduation.
- "150% Graduates" is the number of students who completed the program within 150% of the program length (includes on-time graduates).
- "150% Completion Rate" is the number of students who completed the program in the reported calendar year within 150% of the published program length, including on-time graduates, divided by the number of students available for graduation.
- "Graduates Available for Employment" means the number of graduates minus the number of graduates unavailable for employment.
- "Graduates Unavailable for Employment" means the graduates who, after graduation, die, become incarcerated, are called to active military duty, are international students that leave the United States or do not have a visa allowing employment in the United States, or are continuing their education in an accredited or bureau-approved postsecondary institution.
- "Graduates Employed in the Field" means graduates who beginning within six months after a student completes the applicable educational program are gainfully employed, whose employment has been reported, and for whom the institution has documented verification of employment. For occupations for which the state requires passing an examination, the six months period begins after the announcement of the examination results for the first examination available after a student completes an applicable educational program.
- "Placement Rate Employed in the Field" is calculated by dividing the number of graduates gainfully employed in the field by the number of graduates available for employment.
- "Number of Graduates Taking Exam" is the number of graduates who took the first available exam in the reported calendar year.

Published: January 1, 2020

Page 7 of 9



5959 Topanga Cyn Blvd. 110 Woodland Hills, CA 91367 | 818-347-9400 | www.niu-college.com

- "First Available Exam Date" is the date for the first available exam after a student completed a program.
- "Passage Rate" is calculated by dividing the number of graduates who passed the exam by the number of graduates who took the reported licensing exam.
- "Number Who Passed First Available Exam" is the number of graduates who took and passed the first available licensing exam after completing the program.
- "Salary" is as reported by graduate or graduate's employer.
- "No Salary Information Reported" is the number of graduates for whom, after making reasonable attempts, the school was not able to obtain salary information.

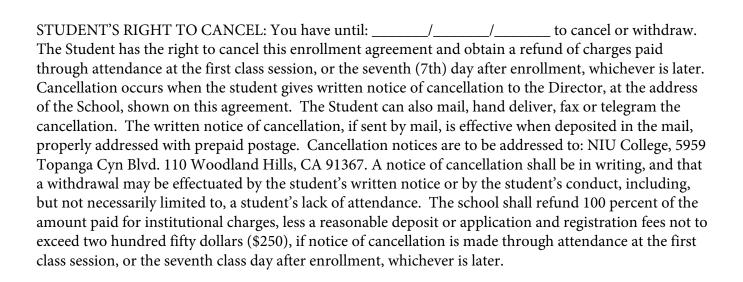
Published: January 1, 2020

Page 8 of 9



5959 Topanga Cyn Blvd. 110 Woodland Hills, CA 91367 | 818-347-9400 | www.niu-college.com

STUDENT'S RIGHT TO CANCEL



Published: January 1, 2020

Page 9 of 9



5959 Topanga Cyn Blvd. 110 Woodland Hills, CA 91367 | 818-347-9400 | www.niu-college.com

SCHOOL PERFORMANCE FACT SHEET CALENDAR YEARS 2019 & 2020

Automotive Technology - 640 Hours

On-Time Completion Rates (Graduation Rates) Includes

data for the two calendar years prior to reporting.

Calendar Year	Number of Students Who Began the Program	Students Available for Graduation	Number of On- Time Graduates	On-Time Completion Rate
2019	0	0	0	0
2020	0	0	0	0

Student's Initials	: Date:	
Initial only after y	ou have had sufficient tin	ne to read and understand the information.

150% TABLE OPTIONAL \

Students Completing Within 150% of the Published Program Length

Calendar Year	Number of Students Who Began the	Students Available for	150% Graduates	150% Completion Rate
2019	Program	Graduation	0	0
	0	0	0	0
2020	0	0	U	0
**20XX				
**20XY				

^{**}Included if the program is more than one year in length.

Student's Initials	: Date:		
Initial only after v	ou have had sufficient tir	ne to read and understan	d the information.

Published: January 1, 2020

Page 1 of 9



5959 Topanga Cyn Blvd. 110 Woodland Hills, CA 91367 | 818-347-9400 | www.niu-college.com

Job Placement Rates (includes data for the two calendar years prior to reporting)

Calendar	Number of	Number of	Graduates	Graduates	Placement Rate %
Year	Students	Graduates	Available for	Employed in the	• •
	Who		Employment	Field	Field
	Began				
	Program				
2019	0	0	0	0	0
2020	0	0	0	0	0

You may obtain from the institution a list of the employment positions determined to be in the field for which a student received education and training. For more information, please contact NIU College at 818-347-9400.

Gainfully Employed Categories (includes data for the two calendar years prior to reporting)

Part-Time vs. Full-Time Employment

Calendar Year	Graduate Employed in the Field 20-29 Hours Per Week	Graduates Employed in the Field at Least 30 Hours Per Week	Total Graduates Employed in the Field
2019	0	0	0
2020	0	0	0

Single Position vs. Concurrent Aggregated Position

Calendar Year	Graduates Employed in the Field in a Single Position	Graduates Employed in the Field in Concurrent Aggregated Positions	Total Graduates Employed in the Field
2019	0	0	0
2020	0	0	0

Published: January 1, 2020

Page 2 of 9



5959 Topanga Cyn Blvd. 110 Woodland Hills, CA 91367 | 818-347-9400 | www.niu-college.com

Self-Employed / Freelance Positions

Calendar Year	Graduates Employed who are Self- Employed or Working Freelance	Total Graduates Employed in the Field
2019	0	0
2020	0	0

Institutional Employment

Calendar Year	Graduates Employed in the Field who are Employed by the Institution, an Employer Owned by the Institution, or an Employer who Shares Ownership with the Institution.	Total Graduates Employed in the Field
2019	0	0
2020	0	0

Student's	Initials	:: Date	
Initial only	after y	ou have had su	ficient time to read and understand the information.

IF the majority of graduates from this program obtain jobs in self-employment or freelance work add:

This program may result in freelance or self-employment.

- The work available to graduates of this program is usually for freelance or self-employment.
- This type of work may not be consistent.
- The period of employment can range from one day to weeks to several months.
- Hours worked in a day or week may be more or less than the traditional 8 hour work day or 40 hour work week.
- You can expect to spend unpaid time expanding your networks, advertising, promoting your services, or honing your skills.
- Once graduates begin to work freelance or are self-employed, they will be asked to provide documentation that they are employed as such so that they may be counted as placed for our job placement records.
- Students initialing this disclosure understand that either a majority or all of this school's graduates are employed in this manner and understand what comprises this work style.

Student's Initials:	Date:			
Only initial after y	ou have had sufficient t	ime to read and	understand the	information.

Published: January 1, 2020

Page 3 of 9



5959 Topanga Cyn Blvd. 110 Woodland Hills, CA 91367 | 818-347-9400 | www.niu-college.com

License Examination Passage Rates (includes data for the two calendar years prior to reporting)

First Available Exam Date	Date Exam Results Announced	Number of Graduates in Calendar Year	Number of Graduates Taking Exam	Number Who Passed Exam		Passage Rate
		N/A	N/A	N/A	N/A	N/A
		N/A	N/A	N/A	N/A	N/A

Licensure examination passage data is not available from the state agency administering the examination. We are unable to collect date from graduates.

Student's Initials:	Date:	
Initial only after you	have had sufficien	nt time to read and understand the information.

OR

Calendar Year	Number of Graduates in	Number of Graduates	Number Who Passed First	Number Who Failed First	Passage Rate
	Calendar Year	Taking Exam	Available Exam Exam	Available Exam	
2019	0	0	0	0	0
2020	0	0	0	0	0

Licensure examination passage data is not available from the state agency administering the examination. We are unable to collect date from graduates.

Student's Initials:	: Date:	
Initial only after y	ou have had sufficient time	to read and understand the information.

Published: January 1, 2020

Page 4 of 9



5959 Topanga Cyn Blvd. 110 Woodland Hills, CA 91367 | 818-347-9400 | www.niu-college.com

Salary and Wage Information (includes data for the two calendar years prior to reporting)

Annual salary and wages reported for graduates employed in the field.

Calendar Year	Graduates Available for Employment	Graduates Employed in Field	\$20,001 - \$25,000	•	•	•	No Salary Information Reported
2019	0	0	0	0	0	0	0
2020	0	0	0	0	0	0	0

A list of sources used to substantiate salary disclosures is available from the school.

Student's Initials:	Date:	
Initial only after you ha	ve had sufficie	ent time to read and understand the information.
		Cost of Educational Program
otal charges for the progra nay be incurred if the prog		completing on-time in 2020: \$16,575.00 Additional charges pleted on-time.
Student's Initials: Initial only after you ha		ent time to read and understand the information.

Federal Student Loan Debt

Most recent three	The percentage of	The average amount of	The percentage of
year cohort default	enrolled students in	federal student loan debt	graduates in 2020
rate, as reported by	2020 receiving federal	of 2020 graduates who	who took out
the United State	student loans to pay	took out federal student	federal student
Department of	for this program.	loans at this institution.	loans to pay for this
Education. ¹			program.
7.3	0	0	0

¹The percentage of students who defaulted on their federal student loans is called the Cohort Default Rate (CDR). It shows the percentage of this school's students who were more than 270 days (9 months) behind on their federal student loans within three years of when the first payment was due. This is the most recent CDR reported by the U.S. Department of Education.

Published: January 1, 2020

Page 5 of 9

5959 Topanga Cyn Blvd. 110 Woodland Hills, CA 91367 | 818-347-9400 | www.niu-college.com

Student's Initials: Da	ite:	
Initial only after you have had	sufficient time to read and understa	nd the information.
	e not eligible for federal student loans that would allow its students to partici	s. This institution does not meet the U.S.
Department of Education official	that would allow its students to partie	pate in lederal stadent ald programs.
Student's Initials: Da		
Initial only after you have had	sufficient time to read and understa	nd the information.
	cement rates, starting salaries, or licer	cation. Regardless of any information you may have use exam passage rates, this fact sheet contains the
may be directed to the Bureau	5 5	ve not been satisfactorily answered by the institution at 2535 Capitol Oaks Drive, Suite 400, Sacramento, 89 or by fax (916) 263-1897.
Student Name - Print		
Student Signature		Date
School Official		 Date

Published: January 1, 2020

Page 6 of 9

NIU

NIU COLLEGE

5959 Topanga Cyn Blvd. 110 Woodland Hills, CA 91367 | 818-347-9400 | www.niu-college.com

Definitions

- "Number of Students Who Began the Program" means the number of students who began a program who were scheduled to complete the program within 100% of the published program length within the reporting calendar year and excludes all students who cancelled during the cancellation period.
- "Students Available for Graduation" is the number of students who began the program minus the number of students who have died, been incarcerated, or been called to active military duty.
- "Number of On-time Graduates" is the number of students who completed the program within 100% of the published program length within the reporting calendar year.
- "On-time Completion Rate" is the number of on-time graduates divided by the number of students available for graduation.
- "150% Graduates" is the number of students who completed the program within 150% of the program length (includes on-time graduates).
- "150% Completion Rate" is the number of students who completed the program in the reported calendar year within 150% of the published program length, including on-time graduates, divided by the number of students available for graduation.
- "Graduates Available for Employment" means the number of graduates minus the number of graduates unavailable for employment.
- "Graduates Unavailable for Employment" means the graduates who, after graduation, die, become incarcerated, are called to active military duty, are international students that leave the United States or do not have a visa allowing employment in the United States, or are continuing their education in an accredited or bureau-approved postsecondary institution.
- "Graduates Employed in the Field" means graduates who beginning within six months after a student completes the applicable educational program are gainfully employed, whose employment has been reported, and for whom the institution has documented verification of employment. For occupations for which the state requires passing an examination, the six months period begins after the announcement of the examination results for the first examination available after a student completes an applicable educational program.
- "Placement Rate Employed in the Field" is calculated by dividing the number of graduates gainfully employed in the field by the number of graduates available for employment.
- "Number of Graduates Taking Exam" is the number of graduates who took the first available exam in the reported calendar year.

Published: January 1, 2020

Page 7 of 9



5959 Topanga Cyn Blvd. 110 Woodland Hills, CA 91367 | 818-347-9400 | www.niu-college.com

- "First Available Exam Date" is the date for the first available exam after a student completed a program.
- "Passage Rate" is calculated by dividing the number of graduates who passed the exam by the number of graduates who took the reported licensing exam.
- "Number Who Passed First Available Exam" is the number of graduates who took and passed the first available licensing exam after completing the program.
- "Salary" is as reported by graduate or graduate's employer.
- "No Salary Information Reported" is the number of graduates for whom, after making reasonable attempts, the school was not able to obtain salary information.


Published: January 1, 2020

Page 8 of 9



5959 Topanga Cyn Blvd. 110 Woodland Hills, CA 91367 | 818-347-9400 | www.niu-college.com

STUDENT'S RIGHT TO CANCEL



Published: January 1, 2020

Page 9 of 9



5959 Topanga Cyn Blvd. 110 Woodland Hills, CA 91367 | 818-347-9400 | www.niu-college.com

SCHOOL PERFORMANCE FACT SHEET CALENDAR YEARS 2019 & 2020

Certified Phlebotomy Technician - 80 Hours

On-Time Completion Rates (Graduation Rates) Includes

data for the two calendar years prior to reporting.

Calendar Year	Number of Students Who Began the Program	Students Available for Graduation	Number of On- Time Graduates	On-Time Completion Rate
2019	91	19	19	100%
2020	107	37	32	86%

Student's Initials	: Date:	
Initial only after y	ou have had sufficient tin	ne to read and understand the information.

150% TABLE OPTIONAL \

Students Completing Within 150% of the Published Program Length

Calendar	Number of Students	Students	150%	150%
Year	Who Began the Program	Available for Graduation	Graduates	Completion Rate
2019	0	0	0	0%
2020	0	0	0	0%
**20XX				
**20XY				

^{**}Included if the program is more than one year in length.

Student's Initials	: Date:	
Initial only after y	ou have had sufficient time	e to read and understand the information.

Published: January 1, 2020

Page 1 of 9



5959 Topanga Cyn Blvd. 110 Woodland Hills, CA 91367 | 818-347-9400 | www.niu-college.com

Job Placement Rates (includes data for the two calendar years prior to reporting)

Calendar	Number of	Number of	Graduates	Graduates	Placement Rate %
Year	Students	Graduates	Available for	Employed in the	Employed in the
	Who		Employment	Field	Field
	Began				
	Program				
2019	91	19	5	5	100%
2020	107	32	26	23	88%

You may obtain from the institution a list of the employment positions determined to be in the field for which a student received education and training. For more information, please contact NIU College at 818-347-9400.

Gainfully Employed Categories (includes data for the two calendar years prior to reporting)

Part-Time vs. Full-Time Employment

Calendar Year	Graduate Employed in the Field 20-29 Hours Per Week	Graduates Employed in the Field at Least 30 Hours Per Week	Total Graduates Employed in the Field
2019	0	5	5
2020	2	21	23

Single Position vs. Concurrent Aggregated Position

Calendar Year	Graduates Employed in the Field in a Single Position	Graduates Employed in the Field in Concurrent Aggregated Positions	Total Graduates Employed in the Field
2019	5	0	5
2020	23	0	23

Published: January 1, 2020

Page 2 of 9



5959 Topanga Cyn Blvd. 110 Woodland Hills, CA 91367 | 818-347-9400 | www.niu-college.com

Self-Employed / Freelance Positions

Calendar Year	Graduates Employed who are Self- Employed or Working Freelance	Total Graduates Employed in the Field
2019	0	0
2020	0	0

Institutional Employment

Calendar Year	Graduates Employed in the Field who are Employed by the Institution, an Employer Owned by the Institution, or an Employer who Shares Ownership with the Institution.	Total Graduates Employed in the Field
2019	0	0
2020	0	0

Student's	Initials	s: Date: _	
Initial only	, after	you have had suffic	eient time to read and understand the information.

IF the majority of graduates from this program obtain jobs in self-employment or freelance work add:

This program may result in freelance or self-employment.

- The work available to graduates of this program is usually for freelance or self-employment.
- This type of work may not be consistent.
- The period of employment can range from one day to weeks to several months.
- Hours worked in a day or week may be more or less than the traditional 8 hour work day or 40 hour work week.
- You can expect to spend unpaid time expanding your networks, advertising, promoting your services, or honing your skills.
- Once graduates begin to work freelance or are self-employed, they will be asked to provide documentation that they are employed as such so that they may be counted as placed for our job placement records.
- Students initialing this disclosure understand that either a majority or all of this school's graduates are employed in this manner and understand what comprises this work style.

Student's Initials:	Date:			
Only initial after y	ou have had sufficient t	ime to read and	understand the	information.

Published: January 1, 2020

Page 3 of 9



5959 Topanga Cyn Blvd. 110 Woodland Hills, CA 91367 | 818-347-9400 | www.niu-college.com

<u>License Examination Passage Rates (includes data for the two calendar years prior to reporting)</u>

First Available Exam Date	Date Exam Results Announced	Number of Graduates in Calendar Year	Number of Graduates Taking Exam	Number Who Passed Exam		Passage Rate
		21	21	19	2	91%
		33	33	32	1	97

Licensure examination passage data is not available from the state agency administering the examination. We are unable to collect date from graduates.

Student's Initials:	_ Date:
Initial only after you have I	nad sufficient time to read and understand the information.

OR

Calendar Year	Number of Graduates in Calendar Year	Number of Graduates Taking Exam	Number Who Passed First Available Exam Exam	Number Who Failed First Available Exam	Passage Rate
2019	21	21	19	2	91%
2020	33	33	32	1	97%

Licensure examination passage data is not available from the state agency administering the examination. We are unable to collect date from graduates.

Student's Initials:	: Date:		
Initial only after y	ou have had sufficient tir	me to read and understand th	he information.

Published: January 1, 2020

Page 4 of 9



5959 Topanga Cyn Blvd. 110 Woodland Hills, CA 91367 | 818-347-9400 | www.niu-college.com

Salary and Wage Information (includes data for the two calendar years prior to reporting)

Annual salary and wages reported for graduates employed in the field.

Calendar Year	Graduates Available for Employment	Graduates Employed in Field	\$20,001 - \$25,000	•	•	•	No Salary Information Reported
2019	5	5	3	1	0	0	1
2020	26	23	2	19	1	0	1

A list of sources used to substantiate salary disclosures is available from the school.

Student's Initials:	Date:	
Initial only after you have	had sufficient time to read and understand the information.	
	Cost of Educational Program	

Total charges for the program for students completing on-time in 2020: \$1,950.00 Additional charges may be incurred if the program is not completed on-time.

Student's Initials:	Date:
---------------------	-------

Initial only after you have had sufficient time to read and understand the information.

Federal Student Loan Debt

Most recent three	The percentage of	The average amount of	The percentage of
year cohort default	enrolled students in	federal student loan debt	graduates in 2020
rate, as reported by	2020 receiving federal	of 2020 graduates who	who took out
the United State	student loans to pay	took out federal student	federal student
Department of	for this program.	loans at this institution.	loans to pay for this
Education. ¹			program.
7.3	0	0	0

¹The percentage of students who defaulted on their federal student loans is called the Cohort Default Rate (CDR). It shows the percentage of this school's students who were more than 270 days (9 months) behind on their federal student loans within three years of when the first payment was due. This is the most recent CDR reported by the U.S. Department of Education.

Published: January 1, 2020

Page 5 of 9



5959 Topanga Cyn Blvd. 110 Woodland Hills, CA 91367 | 818-347-9400 | www.niu-college.com

Student's Initials:	Date:		
Initial only after you have h	ad sufficient time to read and un	derstand the information.	
	J	nt loans. This institution does not meet the participate in federal student aid programs.	U.S.
Student's Initials	Data		
Initial only after you have h	_Date: ad sufficient time to read and un	nderstand the information.	
	placement rates, starting salaries,	ary Education. Regardless of any information or license exam passage rates, this fact she	-
may be directed to the Bure	au for Private Postsecondary Edu	hat have not been satisfactorily answered by cation at 2535 Capitol Oaks Drive, Suite 400 370-7589 or by fax (916) 263-1897.	
Student Name - Print			
Student Signature		Date	
School Official		 Date	

Published: January 1, 2020

Page 6 of 9

NIU

NIU COLLEGE

5959 Topanga Cyn Blvd. 110 Woodland Hills, CA 91367 | 818-347-9400 | www.niu-college.com

Definitions

- "Number of Students Who Began the Program" means the number of students who began a program who were scheduled to complete the program within 100% of the published program length within the reporting calendar year and excludes all students who cancelled during the cancellation period.
- "Students Available for Graduation" is the number of students who began the program minus the number of students who have died, been incarcerated, or been called to active military duty.
- "Number of On-time Graduates" is the number of students who completed the program within 100% of the published program length within the reporting calendar year.
- "On-time Completion Rate" is the number of on-time graduates divided by the number of students available for graduation.
- "150% Graduates" is the number of students who completed the program within 150% of the program length (includes on-time graduates).
- "150% Completion Rate" is the number of students who completed the program in the reported calendar year within 150% of the published program length, including on-time graduates, divided by the number of students available for graduation.
- "Graduates Available for Employment" means the number of graduates minus the number of graduates unavailable for employment.
- "Graduates Unavailable for Employment" means the graduates who, after graduation, die, become incarcerated, are called to active military duty, are international students that leave the United States or do not have a visa allowing employment in the United States, or are continuing their education in an accredited or bureau-approved postsecondary institution.
- "Graduates Employed in the Field" means graduates who beginning within six months after a student completes the applicable educational program are gainfully employed, whose employment has been reported, and for whom the institution has documented verification of employment. For occupations for which the state requires passing an examination, the six months period begins after the announcement of the examination results for the first examination available after a student completes an applicable educational program.
- "Placement Rate Employed in the Field" is calculated by dividing the number of graduates gainfully employed in the field by the number of graduates available for employment.
- "Number of Graduates Taking Exam" is the number of graduates who took the first available exam in the reported calendar year.

Published: January 1, 2020

Page 7 of 9



5959 Topanga Cyn Blvd. 110 Woodland Hills, CA 91367 | 818-347-9400 | www.niu-college.com

- "First Available Exam Date" is the date for the first available exam after a student completed a program.
- "Passage Rate" is calculated by dividing the number of graduates who passed the exam by the number of graduates who took the reported licensing exam.
- "Number Who Passed First Available Exam" is the number of graduates who took and passed the first available licensing exam after completing the program.
- "Salary" is as reported by graduate or graduate's employer.
- "No Salary Information Reported" is the number of graduates for whom, after making reasonable attempts, the school was not able to obtain salary information.


Published: January 1, 2020

Page 8 of 9



5959 Topanga Cyn Blvd. 110 Woodland Hills, CA 91367 | 818-347-9400 | www.niu-college.com

STUDENT'S RIGHT TO CANCEL



Published: January 1, 2020

Page 9 of 9



5959 Topanga Cyn Blvd. 110 Woodland Hills, CA 91367 | 818-347-9400 | www.niu-college.com

SCHOOL PERFORMANCE FACT SHEET CALENDAR YEARS 2019 & 2020

Clinical Medical Assistant - 240 Hours

On-Time Completion Rates (Graduation Rates)

Includes data for the two calendar years prior to reporting.

Calendar Year	Number of Students Who Began the Program	Students Available for Graduation	Number of On- Time Graduates	On-Time Completion Rate
2019	31	31	31	100%
2020	39	38	38	100%

Student's Init	ials:	Date:
Initial only aft	ter you have ha	d sufficient time to read and understand the information.

150% TABLE OPTIONAL \

Students Completing Within 150% of the Published Program Length

Calendar	Number of Students	Students	150%	150%
Year	Who Began the	Available for	Graduates	Completion Rate
	Program	Graduation		
2019	0	0	0	0%
2020	0	0	0	0%
**20XX				
**20XY				

^{**}Included if the program is more than one year in length.

Student's Initials	: Date:	
Initial only after y	ou have had sufficient time to	read and understand the information.

Published: January 1, 2020

Page 1 of 9



5959 Topanga Cyn Blvd. 110 Woodland Hills, CA 91367 | 818-347-9400 | www.niu-college.com

Job Placement Rates (includes data for the two calendar years prior to reporting)

Calendar Year	Number of Students Who Began Program	Number of Graduates	Graduates Available for Employment	Graduates Employed in the Field	Placement Rate % Employed in the Field
2019	31	31	9	9	100%
2020	39	38	11	11	100%

You may obtain from the institution a list of the employment positions determined to be in the field for which a student received education and training. For more information, please contact NIU College at 818-347-9400.

Gainfully Employed Categories (includes data for the two calendar years prior to reporting)

Part-Time vs. Full-Time Employment

Calendar Year	Graduate Employed in the Field 20-29 Hours Per Week	Graduates Employed in the Field at Least 30 Hours Per Week	Total Graduates Employed in the Field
2019	0	9	2
2020	0	11	3

Single Position vs. Concurrent Aggregated Position

Calendar Year	Graduates Employed in the Field in a Single Position	Graduates Employed in the Field in Concurrent Aggregated Positions	Total Graduates Employed in the Field
2019	9	0	9
2020	11	0	11

Published: January 1, 2020

Page 2 of 9



5959 Topanga Cyn Blvd. 110 Woodland Hills, CA 91367 | 818-347-9400 | www.niu-college.com

Self-Employed / Freelance Positions

Calendar Year	Graduates Employed who are Self- Employed or Working Freelance	Total Graduates Employed in the Field
2019	0	0
2020	0	0

Institutional Employment

Calendar Year	Graduates Employed in the Field who are Employed by the Institution, an Employer Owned by the Institution, or an Employer who Shares Ownership with the Institution.	Total Graduates Employed in the Field
2019	0	0
2020	0	0

Student's	Initials	s: Date: _	
Initial only	, after	you have had suffic	eient time to read and understand the information.

IF the majority of graduates from this program obtain jobs in self-employment or freelance work add:

This program may result in freelance or self-employment.

- The work available to graduates of this program is usually for freelance or self-employment.
- This type of work may not be consistent.
- The period of employment can range from one day to weeks to several months.
- Hours worked in a day or week may be more or less than the traditional 8 hour work day or 40 hour work week.
- You can expect to spend unpaid time expanding your networks, advertising, promoting your services, or honing your skills.
- Once graduates begin to work freelance or are self-employed, they will be asked to provide documentation that they are employed as such so that they may be counted as placed for our job placement records.
- Students initialing this disclosure understand that either a majority or all of this school's graduates are employed in this manner and understand what comprises this work style.

Student's Initials:	Date:			
Only initial after y	ou have had sufficient t	ime to read and	understand the	information.

Published: January 1, 2020

Page 3 of 9



5959 Topanga Cyn Blvd. 110 Woodland Hills, CA 91367 | 818-347-9400 | www.niu-college.com

License Examination Passage Rates (includes data for the two calendar years prior to reporting)

First Available Exam Date	Date Exam Results Announced	Number of Graduates in Calendar Year	Number of Graduates Taking Exam	Number Who Passed Exam		Passage Rate
		N/A	N/A	N/A	N/A	N/A
		N/A	N/A	N/A	N/A	N/A

Licensure examination passage data is not available from the state agency administering the examination. We are unable to collect date from graduates.

Student's Initials:	Date:	
Initial only after you	have had sufficien	nt time to read and understand the information.

OR

Calendar Year	Number of Graduates in	Number of Graduates	Number Who Passed First	Number Who Failed First	Passage Rate
	Calendar Year	Taking Exam	Available Exam Exam	Available Exam	
2019	0	0	0	0	0
2020	0	0	0	0	0

Licensure examination passage data is not available from the state agency administering the examination. We are unable to collect date from graduates.

Student's Initials:	Date:	
Initial only after y	ou have had sufficient tim	ne to read and understand the information.

Published: January 1, 2020

Page 4 of 9



5959 Topanga Cyn Blvd. 110 Woodland Hills, CA 91367 | 818-347-9400 | www.niu-college.com

Salary and Wage Information (includes data for the two calendar years prior to reporting)

Annual salary and wages reported for graduates employed in the field.

Calendar Year	Graduates Available for Employment	Graduates Employed in Field	•	•	\$40,001 - \$45,000	•	No Salary Information Reported
2019	9	9	0	9	0	0	0
2020	11	11	0	9	0	0	2

A list of sources used to substantiate salary disclosures is available from the school.

Student's Initials: Initial only after you ha	 nt time to read and unders	stand the in	formation.
	Cost of Educational	<u>Program</u>	
Total charges for the progr may be incurred if the prog	completing on-time in 2020 leted on-time.	: \$4,925.00	Additional charges
Student's Initials: Initial only after you ha	 nt time to read and unders	stand the in	formation.

Federal Student Loan Debt

Most recent three	The percentage of	The average amount of	The percentage of
year cohort default	enrolled students in	federal student loan debt	graduates in 2020
rate, as reported by	2020 receiving federal	of 2020 graduates who	who took out
the United State	student loans to pay	took out federal student	federal student
Department of	for this program.	loans at this institution.	loans to pay for this
Education. ¹			program.
7.3	0	0	0

¹The percentage of students who defaulted on their federal student loans is called the Cohort Default Rate (CDR). It shows the percentage of this school's students who were more than 270 days (9 months) behind on their federal student loans within three years of when the first payment was due. This is the most recent CDR reported by the U.S. Department of Education.

Published: January 1, 2020

Page 5 of 9



5959 Topanga Cyn Blvd. 110 Woodland Hills, CA 91367 | 818-347-9400 | www.niu-college.com

Student's Initials:	Date:		
Initial only after you have h	ad sufficient time to read and un	derstand the information.	
	J	nt loans. This institution does not meet the participate in federal student aid programs.	U.S.
Student's Initials	Data		
Initial only after you have h	_Date: ad sufficient time to read and un	nderstand the information.	
	placement rates, starting salaries,	ary Education. Regardless of any information or license exam passage rates, this fact she	-
may be directed to the Bure	au for Private Postsecondary Edu	hat have not been satisfactorily answered by cation at 2535 Capitol Oaks Drive, Suite 400 370-7589 or by fax (916) 263-1897.	
Student Name - Print			
Student Signature		Date	
School Official		 Date	

Published: January 1, 2020

Page 6 of 9

NIU

NIU COLLEGE

5959 Topanga Cyn Blvd. 110 Woodland Hills, CA 91367 | 818-347-9400 | www.niu-college.com

Definitions

- "Number of Students Who Began the Program" means the number of students who began a program who were scheduled to complete the program within 100% of the published program length within the reporting calendar year and excludes all students who cancelled during the cancellation period.
- "Students Available for Graduation" is the number of students who began the program minus the number of students who have died, been incarcerated, or been called to active military duty.
- "Number of On-time Graduates" is the number of students who completed the program within 100% of the published program length within the reporting calendar year.
- "On-time Completion Rate" is the number of on-time graduates divided by the number of students available for graduation.
- "150% Graduates" is the number of students who completed the program within 150% of the program length (includes on-time graduates).
- "150% Completion Rate" is the number of students who completed the program in the reported calendar year within 150% of the published program length, including on-time graduates, divided by the number of students available for graduation.
- "Graduates Available for Employment" means the number of graduates minus the number of graduates unavailable for employment.
- "Graduates Unavailable for Employment" means the graduates who, after graduation, die, become incarcerated, are called to active military duty, are international students that leave the United States or do not have a visa allowing employment in the United States, or are continuing their education in an accredited or bureau-approved postsecondary institution.
- "Graduates Employed in the Field" means graduates who beginning within six months after a student completes the applicable educational program are gainfully employed, whose employment has been reported, and for whom the institution has documented verification of employment. For occupations for which the state requires passing an examination, the six months period begins after the announcement of the examination results for the first examination available after a student completes an applicable educational program.
- "Placement Rate Employed in the Field" is calculated by dividing the number of graduates gainfully employed in the field by the number of graduates available for employment.
- "Number of Graduates Taking Exam" is the number of graduates who took the first available exam in the reported calendar year.

Published: January 1, 2020

Page 7 of 9



5959 Topanga Cyn Blvd. 110 Woodland Hills, CA 91367 | 818-347-9400 | www.niu-college.com

- "First Available Exam Date" is the date for the first available exam after a student completed a program.
- "Passage Rate" is calculated by dividing the number of graduates who passed the exam by the number of graduates who took the reported licensing exam.
- "Number Who Passed First Available Exam" is the number of graduates who took and passed the first available licensing exam after completing the program.
- "Salary" is as reported by graduate or graduate's employer.
- "No Salary Information Reported" is the number of graduates for whom, after making reasonable attempts, the school was not able to obtain salary information.


Published: January 1, 2020

Page 8 of 9



5959 Topanga Cyn Blvd. 110 Woodland Hills, CA 91367 | 818-347-9400 | www.niu-college.com

STUDENT'S RIGHT TO CANCEL



Published: January 1, 2020

Page 9 of 9



5959 Topanga Cyn Blvd. 110 Woodland Hills, CA 91367 | 818-347-9400 | www.niu-college.com

SCHOOL PERFORMANCE FACT SHEET CALENDAR YEARS 2019 & 2020

Home Health Aide - 40 Hours

On-Time Completion Rates (Graduation Rates)

Includes data for the two calendar years prior to reporting.

Calendar Year	Number of Students Who Began the Program	Students Available for Graduation	Number of On- Time Graduates	On-Time Completion Rate
2019	N/A	N/A	N/A	N/A
2020	4	4	4	100%

Student's Initials	: Date:	
Initial only after y	ou have had sufficient time to read and understand the inform	mation.

150% TABLE OPTIONAL \

Students Completing Within 150% of the Published Program Length

Calendar Year	Number of Students Who Began the	Students Available for	150% Graduates	150% Completion Rate
	Program	Graduation		
2019	N/A	N/A	N/A	N/A
2020	0	0	0	0%
**20XX				
**20XY				

^{**}Included if the program is more than one year in length.

Student's Initials	:: Date:	
Initial only after y	ou have had sufficient time	e to read and understand the information

Published: January 1, 2020

Page 1 of 9



5959 Topanga Cyn Blvd. 110 Woodland Hills, CA 91367 | 818-347-9400 | www.niu-college.com

Job Placement Rates (includes data for the two calendar years prior to reporting)

Calendar	Number of	Number of	Graduates	Graduates	Placement Rate %
Year	Students	Graduates	Available for	Employed in the	Employed in the
	Who		Employment	Field	Field
	Began				
	Program				
2019	N/A	N/A	N/A	N/A	N/A
2020	4	4	4	3	75%

You may obtain from the institution a list of the employment positions determined to be in the field for which a student received education and training. For more information, please contact NIU College at 818-347-9400.

Gainfully Employed Categories (includes data for the two calendar years prior to reporting)

Part-Time vs. Full-Time Employment

Calendar Year	Graduate Employed in the Field 20-29 Hours Per Week	Graduates Employed in the Field at Least 30 Hours Per Week	Total Graduates Employed in the Field
2019	N/A	N/A	N/A
2020	0	3	3

Single Position vs. Concurrent Aggregated Position

Calendar Year	Graduates Employed in the Field in a Single Position	Graduates Employed in the Field in Concurrent Aggregated Positions	Total Graduates Employed in the Field
2019	N/A	N/A	N/A
2020	3	0	3

Published: January 1, 2020

Page 2 of 9



5959 Topanga Cyn Blvd. 110 Woodland Hills, CA 91367 | 818-347-9400 | www.niu-college.com

Self-Employed / Freelance Positions

Calendar Year	Graduates Employed who are Self- Employed or Working Freelance	Total Graduates Employed in the Field
2019	N/A	N/A
2020	0	0

Institutional Employment

Calendar Year	Graduates Employed in the Field who are Employed by the Institution, an Employer Owned by the Institution, or an Employer who Shares Ownership with the Institution.	Total Graduates Employed in the Field
2019	0	0
2020	0	0

Student's	Initials	s: Date: _	
Initial only	, after	you have had suffic	eient time to read and understand the information.

IF the majority of graduates from this program obtain jobs in self-employment or freelance work add:

This program may result in freelance or self-employment.

- The work available to graduates of this program is usually for freelance or self-employment.
- This type of work may not be consistent.
- The period of employment can range from one day to weeks to several months.
- Hours worked in a day or week may be more or less than the traditional 8 hour work day or 40 hour work week.
- You can expect to spend unpaid time expanding your networks, advertising, promoting your services, or honing your skills.
- Once graduates begin to work freelance or are self-employed, they will be asked to provide documentation that they are employed as such so that they may be counted as placed for our job placement records.
- Students initialing this disclosure understand that either a majority or all of this school's graduates are employed in this manner and understand what comprises this work style.

Student's Initials:	Date:			
Only initial after y	ou have had sufficient t	ime to read and	understand the	information.

Published: January 1, 2020

Page 3 of 9



5959 Topanga Cyn Blvd. 110 Woodland Hills, CA 91367 | 818-347-9400 | www.niu-college.com

License Examination Passage Rates (includes data for the two calendar years prior to reporting)

First Available Exam Date	Date Exam Results Announced	Number of Graduates in Calendar Year	Number of Graduates Taking Exam	Number Who Passed Exam		Passage Rate
		N/A	N/A	N/A	N/A	N/A
		N/A	N/A	N/A	N/A	N/A

Licensure examination passage data is not available from the state agency administering the examination. We are unable to collect date from graduates.

Student's Initials:	Date:	
Initial only after you	have had sufficient tii	time to read and understand the information.

OR

Calendar	Number of	Number of	Number Who	Number Who	Passage
Year	Graduates in Calendar	Graduates Taking Exam	Passed First Available Exam	Failed First Available	Rate
	Year		Exam	Exam	
2019	N/A	N/A	N/A	N/A	N/A
2020	0	0	0	0	0

Licensure examination passage data is not available from the state agency administering the examination. We are unable to collect date from graduates.

Student's Initials	s: Date:			
Initial only after v	you have had sufficient	time to read and ι	understand the info	ormation.

Published: January 1, 2020

Page 4 of 9



5959 Topanga Cyn Blvd. 110 Woodland Hills, CA 91367 | 818-347-9400 | www.niu-college.com

Salary and Wage Information (includes data for the two calendar years prior to reporting)

Annual salary and wages reported for graduates employed in the field.

Calendar Year	Graduates Available for Employment	Graduates Employed in Field	\$20,001 - \$25,000	•	\$40,001 - \$45,000	•	No Salary Information Reported
2019	N/A	N/A	N/A	N/A	N/A	N/A	N/A
2020	3	3	0	2	1	0	0

A list of sources used to substantiate salary disclosures is available from the school.

Student's Initials:	Date:	
Initial only after you have	ve had sufficie	ent time to read and understand the information.
		Cost of Educational Program
otal charges for the progra harges may be incurred if		completing on-time in 2020: \$600.00 Additional not completed on-time.
Student's Initials:		ent time to read and understand the information.

Federal Student Loan Debt

Most recent three	The percentage of	The average amount of	The percentage of
year cohort default	enrolled students in	federal student loan debt	graduates in 2020
rate, as reported by	2020 receiving federal	of 2020 graduates who	who took out
the United State	student loans to pay	took out federal student	federal student
Department of	for this program.	loans at this institution.	loans to pay for this
Education. ¹			program.
7.3	0	0	0

¹The percentage of students who defaulted on their federal student loans is called the Cohort Default Rate (CDR). It shows the percentage of this school's students who were more than 270 days (9 months) behind on their federal student loans within three years of when the first payment was due. This is the most recent CDR reported by the U.S. Department of Education.

Published: January 1, 2020

Page 5 of 9



5959 Topanga Cyn Blvd. 110 Woodland Hills, CA 91367 | 818-347-9400 | www.niu-college.com

Student's Initials:	Date:		
Initial only after you have h	ad sufficient time to read and un	derstand the information.	
	•	nt loans. This institution does not meet the participate in federal student aid programs.	U.S.
Student's Initials	Data		
Initial only after you have h	_Date: ad sufficient time to read and un	nderstand the information.	
	placement rates, starting salaries,	ary Education. Regardless of any information or license exam passage rates, this fact she	-
may be directed to the Bure	au for Private Postsecondary Edu	hat have not been satisfactorily answered by cation at 2535 Capitol Oaks Drive, Suite 400 370-7589 or by fax (916) 263-1897.	
Student Name - Print			
Student Signature		Date	
School Official		 Date	

Published: January 1, 2020

Page 6 of 9

NIU

NIU COLLEGE

5959 Topanga Cyn Blvd. 110 Woodland Hills, CA 91367 | 818-347-9400 | www.niu-college.com

Definitions

- "Number of Students Who Began the Program" means the number of students who began a program who were scheduled to complete the program within 100% of the published program length within the reporting calendar year and excludes all students who cancelled during the cancellation period.
- "Students Available for Graduation" is the number of students who began the program minus the number of students who have died, been incarcerated, or been called to active military duty.
- "Number of On-time Graduates" is the number of students who completed the program within 100% of the published program length within the reporting calendar year.
- "On-time Completion Rate" is the number of on-time graduates divided by the number of students available for graduation.
- "150% Graduates" is the number of students who completed the program within 150% of the program length (includes on-time graduates).
- "150% Completion Rate" is the number of students who completed the program in the reported calendar year within 150% of the published program length, including on-time graduates, divided by the number of students available for graduation.
- "Graduates Available for Employment" means the number of graduates minus the number of graduates unavailable for employment.
- "Graduates Unavailable for Employment" means the graduates who, after graduation, die, become incarcerated, are called to active military duty, are international students that leave the United States or do not have a visa allowing employment in the United States, or are continuing their education in an accredited or bureau-approved postsecondary institution.
- "Graduates Employed in the Field" means graduates who beginning within six months after a student completes the applicable educational program are gainfully employed, whose employment has been reported, and for whom the institution has documented verification of employment. For occupations for which the state requires passing an examination, the six months period begins after the announcement of the examination results for the first examination available after a student completes an applicable educational program.
- "Placement Rate Employed in the Field" is calculated by dividing the number of graduates gainfully employed in the field by the number of graduates available for employment.
- "Number of Graduates Taking Exam" is the number of graduates who took the first available exam in the reported calendar year.

Published: January 1, 2020

Page 7 of 9



5959 Topanga Cyn Blvd. 110 Woodland Hills, CA 91367 | 818-347-9400 | www.niu-college.com

- "First Available Exam Date" is the date for the first available exam after a student completed a program.
- "Passage Rate" is calculated by dividing the number of graduates who passed the exam by the number of graduates who took the reported licensing exam.
- "Number Who Passed First Available Exam" is the number of graduates who took and passed the first available licensing exam after completing the program.
- "Salary" is as reported by graduate or graduate's employer.
- "No Salary Information Reported" is the number of graduates for whom, after making reasonable attempts, the school was not able to obtain salary information.


Published: January 1, 2020

Page 8 of 9



5959 Topanga Cyn Blvd. 110 Woodland Hills, CA 91367 | 818-347-9400 | www.niu-college.com

STUDENT'S RIGHT TO CANCEL



Published: January 1, 2020

Page 9 of 9



5959 Topanga Cyn Blvd. 110 Woodland Hills, CA 91367 | 818-347-9400 | www.niu-college.com

SCHOOL PERFORMANCE FACT SHEET CALENDAR YEARS 2019 & 2020

HVAC and Refrigeration - 800 Hours

On-Time Completion Rates (Graduation Rates) Includes

data for the two calendar years prior to reporting.

Calendar Year	Number of Students Who Began the Program	Students Available for Graduation	Number of On- Time Graduates	On-Time Completion Rate
2019	0	0	0	0
2020	0	0	0	0

Student's Initials	: Date:	
Initial only after y	ou have had sufficient tin	ne to read and understand the information.

150% TABLE OPTIONAL \

Students Completing Within 150% of the Published Program Length

Calendar Year	Number of Students Who Began the	Students Available for	150% Graduates	150% Completion Rate
2019	Program	Graduation	0	0
	0	0	0	0
2020	0	0	U	0
**20XX				
**20XY				

^{**}Included if the program is more than one year in length.

Student's Init	ials:	Date:
Initial only aft	ter you have ha	d sufficient time to read and understand the information.

Published: January 1, 2020

Page 1 of 9



5959 Topanga Cyn Blvd. 110 Woodland Hills, CA 91367 | 818-347-9400 | www.niu-college.com

Job Placement Rates (includes data for the two calendar years prior to reporting)

Calendar	Number of	Number of	Graduates	Graduates	Placement Rate %
Year	Students	Graduates	Available for	Employed in the	• •
	Who		Employment	Field	Field
	Began				
	Program				
2019	0	0	0	0	0
2020	0	0	0	0	0

You may obtain from the institution a list of the employment positions determined to be in the field for which a student received education and training. For more information, please contact NIU College at 818-347-9400.

Gainfully Employed Categories (includes data for the two calendar years prior to reporting)

Part-Time vs. Full-Time Employment

Calendar Year	Graduate Employed in the Field 20-29 Hours Per Week	Graduates Employed in the Field at Least 30 Hours Per Week	Total Graduates Employed in the Field
2019	0	0	0
2020	0	0	0

Single Position vs. Concurrent Aggregated Position

Calendar Year	Graduates Employed in the Field in a Single Position	Graduates Employed in the Field in Concurrent Aggregated Positions	Total Graduates Employed in the Field
2019	0	0	0
2020	0	0	0

Published: January 1, 2020

Page 2 of 9



5959 Topanga Cyn Blvd. 110 Woodland Hills, CA 91367 | 818-347-9400 | www.niu-college.com

Self-Employed / Freelance Positions

Calendar Year	Graduates Employed who are Self- Employed or Working Freelance	Total Graduates Employed in the Field
2019	0	0
2020	0	0

Institutional Employment

Calendar Year	Graduates Employed in the Field who are Employed by the Institution, an Employer Owned by the Institution, or an Employer who Shares Ownership with the Institution.	Total Graduates Employed in the Field
2019	0	0
2020	0	0

Student's	Initials	:: Date	
Initial only	after y	ou have had su	ficient time to read and understand the information.

IF the majority of graduates from this program obtain jobs in self-employment or freelance work add:

This program may result in freelance or self-employment.

- The work available to graduates of this program is usually for freelance or self-employment.
- This type of work may not be consistent.
- The period of employment can range from one day to weeks to several months.
- Hours worked in a day or week may be more or less than the traditional 8 hour work day or 40 hour work week.
- You can expect to spend unpaid time expanding your networks, advertising, promoting your services, or honing your skills.
- Once graduates begin to work freelance or are self-employed, they will be asked to provide documentation that they are employed as such so that they may be counted as placed for our job placement records.
- Students initialing this disclosure understand that either a majority or all of this school's graduates are employed in this manner and understand what comprises this work style.

Student's Initials:	Date:			
Only initial after y	ou have had sufficient t	ime to read and	understand the	information.

Published: January 1, 2020

Page 3 of 9



5959 Topanga Cyn Blvd. 110 Woodland Hills, CA 91367 | 818-347-9400 | www.niu-college.com

License Examination Passage Rates (includes data for the two calendar years prior to reporting)

First Available Exam Date	Date Exam Results Announced	Number of Graduates in Calendar Year	Number of Graduates Taking Exam	Number Who Passed Exam		Passage Rate
		N/A	N/A	N/A	N/A	N/A
		N/A	N/A	N/A	N/A	N/A

Licensure examination passage data is not available from the state agency administering the examination. We are unable to collect date from graduates.

Student's Initials:	Date:	
Initial only after you	have had sufficien	nt time to read and understand the information.

OR

Calendar Year	Number of Graduates in	Number of Graduates	Number Who Passed First	Number Who Failed First	Passage Rate
	Calendar Year	Taking Exam	Available Exam Exam	Available Exam	
2019	0	0	0	0	0
2020	0	0	0	0	0

Licensure examination passage data is not available from the state agency administering the examination. We are unable to collect date from graduates.

Student's Initials:	: Date:	
Initial only after y	ou have had sufficient time	to read and understand the information.

Published: January 1, 2020

Page 4 of 9



5959 Topanga Cyn Blvd. 110 Woodland Hills, CA 91367 | 818-347-9400 | www.niu-college.com

Salary and Wage Information (includes data for the two calendar years prior to reporting)

Annual salary and wages reported for graduates employed in the field.

Calendar Year	Graduates Available for Employment	Graduates Employed in Field	-	•	\$40,001 - \$45,000	•	No Salary Information Reported
2019	0	0	0	0	0	0	0
2020	0	0	0	0	0	0	0

A list of sources used to substantiate salary disclosures is available from the school.

Student's Initials:	Date:	
Initial only after you ha	e had sufficient time to read and understand the information.	
	Cost of Educational Program	
	n for students completing on-time in 2020: \$17,575.00 Additional charge im is not completed on-time.	€S
	Date:e had sufficient time to read and understand the information.	

Federal Student Loan Debt

Mo	ost recent three	The percentage of	The average amount of	The percentage of
yea	ar cohort default	enrolled students in	federal student loan debt	graduates in 2020
rate	e, as reported by	2020 receiving federal	of 2020 graduates who	who took out
th	ne United State	student loans to pay	took out federal student	federal student
	Department of	for this program.	loans at this institution.	loans to pay for this
	Education. ¹			program.
	7.3	0	0	0

¹The percentage of students who defaulted on their federal student loans is called the Cohort Default Rate (CDR). It shows the percentage of this school's students who were more than 270 days (9 months) behind on their federal student loans within three years of when the first payment was due. This is the most recent CDR reported by the U.S. Department of Education.

Published: January 1, 2020

Page 5 of 9



5959 Topanga Cyn Blvd. 110 Woodland Hills, CA 91367 | 818-347-9400 | www.niu-college.com

Student's Initials:		
Initial only after you have h	ad sufficient time to read and understan	d the information.
	are not eligible for federal student loans. eria that would allow its students to particip	
Student's Initials: Initial only after you have h	_ Date:ad sufficient time to read and understan	d the information.
	placement rates, starting salaries, or licens	ation. Regardless of any information you may have se exam passage rates, this fact sheet contains the
may be directed to the Burea		e not been satisfactorily answered by the institution t 2535 Capitol Oaks Drive, Suite 400, Sacramento, 9 or by fax (916) 263-1897.
Student Name - Print		
Student Signature		Date
School Official		Date

Published: January 1, 2020

Page 6 of 9

NIU

NIU COLLEGE

5959 Topanga Cyn Blvd. 110 Woodland Hills, CA 91367 | 818-347-9400 | www.niu-college.com

Definitions

- "Number of Students Who Began the Program" means the number of students who began a program who were scheduled to complete the program within 100% of the published program length within the reporting calendar year and excludes all students who cancelled during the cancellation period.
- "Students Available for Graduation" is the number of students who began the program minus the number of students who have died, been incarcerated, or been called to active military duty.
- "Number of On-time Graduates" is the number of students who completed the program within 100% of the published program length within the reporting calendar year.
- "On-time Completion Rate" is the number of on-time graduates divided by the number of students available for graduation.
- "150% Graduates" is the number of students who completed the program within 150% of the program length (includes on-time graduates).
- "150% Completion Rate" is the number of students who completed the program in the reported calendar year within 150% of the published program length, including on-time graduates, divided by the number of students available for graduation.
- "Graduates Available for Employment" means the number of graduates minus the number of graduates unavailable for employment.
- "Graduates Unavailable for Employment" means the graduates who, after graduation, die, become incarcerated, are called to active military duty, are international students that leave the United States or do not have a visa allowing employment in the United States, or are continuing their education in an accredited or bureau-approved postsecondary institution.
- "Graduates Employed in the Field" means graduates who beginning within six months after a student completes the applicable educational program are gainfully employed, whose employment has been reported, and for whom the institution has documented verification of employment. For occupations for which the state requires passing an examination, the six months period begins after the announcement of the examination results for the first examination available after a student completes an applicable educational program.
- "Placement Rate Employed in the Field" is calculated by dividing the number of graduates gainfully employed in the field by the number of graduates available for employment.
- "Number of Graduates Taking Exam" is the number of graduates who took the first available exam in the reported calendar year.

Published: January 1, 2020

Page 7 of 9



5959 Topanga Cyn Blvd. 110 Woodland Hills, CA 91367 | 818-347-9400 | www.niu-college.com

- "First Available Exam Date" is the date for the first available exam after a student completed a program.
- "Passage Rate" is calculated by dividing the number of graduates who passed the exam by the number of graduates who took the reported licensing exam.
- "Number Who Passed First Available Exam" is the number of graduates who took and passed the first available licensing exam after completing the program.
- "Salary" is as reported by graduate or graduate's employer.
- "No Salary Information Reported" is the number of graduates for whom, after making reasonable attempts, the school was not able to obtain salary information.


Published: January 1, 2020

Page 8 of 9



5959 Topanga Cyn Blvd. 110 Woodland Hills, CA 91367 | 818-347-9400 | www.niu-college.com

STUDENT'S RIGHT TO CANCEL



Published: January 1, 2020

Page 9 of 9



5959 Topanga Cyn Blvd. 110 Woodland Hills, CA 91367 | 818-347-9400 | www.niu-college.com

SCHOOL PERFORMANCE FACT SHEET CALENDAR YEARS 2019 & 2020

HVAC Technician - 150 Hours

On-Time Completion Rates (Graduation Rates) Includes

data for the two calendar years prior to reporting.

Calendar Year	Number of Students Who Began the Program	Students Available for Graduation	Number of On- Time Graduates	On-Time Completion Rate
2019	0	0	0	0
2020	0	0	0	0

Student's Initials	s: Date:	
Initial only after y	you have had suffici	ent time to read and understand the information.

150% TABLE OPTIONAL \

Students Completing Within 150% of the Published Program Length

Calendar	Number of Students	Students	150%	150%
Year	Who Began the	Available for	Graduates	Completion Rate
	Program	Graduation		
2019	0	0	0	0
2020	0	0	0	0
**20XX				
**20XY				

^{**}Included if the program is more than one year in length.

Student's Initials	:: Date:	
Initial only after y	ou have had sufficient time	e to read and understand the information

Published: January 1, 2020

Page 1 of 9



5959 Topanga Cyn Blvd. 110 Woodland Hills, CA 91367 | 818-347-9400 | www.niu-college.com

Job Placement Rates (includes data for the two calendar years prior to reporting)

Calendar	Number of	Number of	Graduates	Graduates	Placement Rate %
Year	Students	Graduates	Available for	Employed in the	• •
	Who		Employment	Field	Field
	Began				
	Program				
2019	0	0	0	0	0
2020	0	0	0	0	0

You may obtain from the institution a list of the employment positions determined to be in the field for which a student received education and training. For more information, please contact NIU College at 818-347-9400.

Gainfully Employed Categories (includes data for the two calendar years prior to reporting)

Part-Time vs. Full-Time Employment

Calendar Year	Graduate Employed in the Field 20-29 Hours Per Week	Graduates Employed in the Field at Least 30 Hours Per Week	Total Graduates Employed in the Field
2019	0	0	0
2020	0	0	0

Single Position vs. Concurrent Aggregated Position

Calendar Year	Graduates Employed in the Field in a Single Position	Graduates Employed in the Field in Concurrent Aggregated Positions	Total Graduates Employed in the Field
2019	0	0	0
2020	0	0	0

Published: January 1, 2020

Page 2 of 9



5959 Topanga Cyn Blvd. 110 Woodland Hills, CA 91367 | 818-347-9400 | www.niu-college.com

Self-Employed / Freelance Positions

Calendar Year	Graduates Employed who are Self- Employed or Working Freelance	Total Graduates Employed in the Field
2019	0	0
2020	0	0

Institutional Employment

Calendar Year	Graduates Employed in the Field who are Employed by the Institution, an Employer Owned by the Institution, or an Employer who Shares Ownership with the Institution.	Total Graduates Employed in the Field
2019	0	0
2020	0	0

Student's	Initials	s: Date: _	
Initial only	, after	you have had suffic	eient time to read and understand the information.

IF the majority of graduates from this program obtain jobs in self-employment or freelance work add:

This program may result in freelance or self-employment.

- The work available to graduates of this program is usually for freelance or self-employment.
- This type of work may not be consistent.
- The period of employment can range from one day to weeks to several months.
- Hours worked in a day or week may be more or less than the traditional 8 hour work day or 40 hour work week.
- You can expect to spend unpaid time expanding your networks, advertising, promoting your services, or honing your skills.
- Once graduates begin to work freelance or are self-employed, they will be asked to provide documentation that they are employed as such so that they may be counted as placed for our job placement records.
- Students initialing this disclosure understand that either a majority or all of this school's graduates are employed in this manner and understand what comprises this work style.

Student's Initials:	Date:			
Only initial after y	ou have had sufficient t	ime to read and	understand the	information.

Published: January 1, 2020

Page 3 of 9



5959 Topanga Cyn Blvd. 110 Woodland Hills, CA 91367 | 818-347-9400 | www.niu-college.com

License Examination Passage Rates (includes data for the two calendar years prior to reporting)

First Available Exam Date	Date Exam Results Announced	Number of Graduates in Calendar Year	Number of Graduates Taking Exam	Number Who Passed Exam		Passage Rate
		N/A	N/A	N/A	N/A	N/A
		N/A	N/A	N/A	N/A	N/A

Licensure examination passage data is not available from the state agency administering the examination. We are unable to collect date from graduates.

Student's Initials:	Date:	
Initial only after you	have had sufficien	nt time to read and understand the information.

OR

Calendar Year	Number of Graduates in	Number of Graduates	Number Who Passed First	Number Who Failed First	Passage Rate
	Calendar Year	Taking Exam	Available Exam Exam	Available Exam	
2019	0	0	0	0	0
2020	0	0	0	0	0

Licensure examination passage data is not available from the state agency administering the examination. We are unable to collect date from graduates.

Student's Initials:	: Date:	
Initial only after y	ou have had sufficient time	to read and understand the information.

Published: January 1, 2020

Page 4 of 9



5959 Topanga Cyn Blvd. 110 Woodland Hills, CA 91367 | 818-347-9400 | www.niu-college.com

Salary and Wage Information (includes data for the two calendar years prior to reporting)

Annual salary and wages reported for graduates employed in the field.

Calendar Year	Graduates Available for Employment	Graduates Employed in Field	\$20,001 - \$25,000	•	•	•	No Salary Information Reported
2019	0	0	0	0	0	0	0
2020	0	0	0	0	0	0	0

A list of sources used to substantiate salary disclosures is available from the school.

Student's Initials:			tand the inf	formation
initial only after you ha	ve nau sumcier	nt time to read and unders	tand the ini	ormation.
		Cost of Educational I	<u>Program</u>	
Total charges for the programay be incurred if the prog		completing on-time in 2020: leted on-time.	\$9,994.00	Additional charges
Student's Initials: Initial only after you ha		 nt time to read and unders	tand the inf	ormation.

Federal Student Loan Debt

Mo	ost recent three	The percentage of	The average amount of	The percentage of
yea	ar cohort default	enrolled students in	federal student loan debt	graduates in 2020
rate	e, as reported by	2020 receiving federal	of 2020 graduates who	who took out
th	ne United State	student loans to pay	took out federal student	federal student
	Department of	for this program.	loans at this institution.	loans to pay for this
	Education. ¹			program.
	7.3	0	0	0

¹The percentage of students who defaulted on their federal student loans is called the Cohort Default Rate (CDR). It shows the percentage of this school's students who were more than 270 days (9 months) behind on their federal student loans within three years of when the first payment was due. This is the most recent CDR reported by the U.S. Department of Education.

Published: January 1, 2020

Page 5 of 9



5959 Topanga Cyn Blvd. 110 Woodland Hills, CA 91367 | 818-347-9400 | www.niu-college.com

Student's Initials:		
Initial only after you have h	ad sufficient time to read and understan	d the information.
	are not eligible for federal student loans. eria that would allow its students to particip	
Student's Initials: Initial only after you have h	_ Date:ad sufficient time to read and understan	d the information.
	placement rates, starting salaries, or licens	ation. Regardless of any information you may have se exam passage rates, this fact sheet contains the
may be directed to the Burea		e not been satisfactorily answered by the institution t 2535 Capitol Oaks Drive, Suite 400, Sacramento, 9 or by fax (916) 263-1897.
Student Name - Print		
Student Signature		Date
School Official		Date

Published: January 1, 2020

Page 6 of 9

NIU

NIU COLLEGE

5959 Topanga Cyn Blvd. 110 Woodland Hills, CA 91367 | 818-347-9400 | www.niu-college.com

Definitions

- "Number of Students Who Began the Program" means the number of students who began a program who were scheduled to complete the program within 100% of the published program length within the reporting calendar year and excludes all students who cancelled during the cancellation period.
- "Students Available for Graduation" is the number of students who began the program minus the number of students who have died, been incarcerated, or been called to active military duty.
- "Number of On-time Graduates" is the number of students who completed the program within 100% of the published program length within the reporting calendar year.
- "On-time Completion Rate" is the number of on-time graduates divided by the number of students available for graduation.
- "150% Graduates" is the number of students who completed the program within 150% of the program length (includes on-time graduates).
- "150% Completion Rate" is the number of students who completed the program in the reported calendar year within 150% of the published program length, including on-time graduates, divided by the number of students available for graduation.
- "Graduates Available for Employment" means the number of graduates minus the number of graduates unavailable for employment.
- "Graduates Unavailable for Employment" means the graduates who, after graduation, die, become incarcerated, are called to active military duty, are international students that leave the United States or do not have a visa allowing employment in the United States, or are continuing their education in an accredited or bureau-approved postsecondary institution.
- "Graduates Employed in the Field" means graduates who beginning within six months after a student completes the applicable educational program are gainfully employed, whose employment has been reported, and for whom the institution has documented verification of employment. For occupations for which the state requires passing an examination, the six months period begins after the announcement of the examination results for the first examination available after a student completes an applicable educational program.
- "Placement Rate Employed in the Field" is calculated by dividing the number of graduates gainfully employed in the field by the number of graduates available for employment.
- "Number of Graduates Taking Exam" is the number of graduates who took the first available exam in the reported calendar year.

Published: January 1, 2020

Page 7 of 9



5959 Topanga Cyn Blvd. 110 Woodland Hills, CA 91367 | 818-347-9400 | www.niu-college.com

- "First Available Exam Date" is the date for the first available exam after a student completed a program.
- "Passage Rate" is calculated by dividing the number of graduates who passed the exam by the number of graduates who took the reported licensing exam.
- "Number Who Passed First Available Exam" is the number of graduates who took and passed the first available licensing exam after completing the program.
- "Salary" is as reported by graduate or graduate's employer.
- "No Salary Information Reported" is the number of graduates for whom, after making reasonable attempts, the school was not able to obtain salary information.


Published: January 1, 2020

Page 8 of 9



5959 Topanga Cyn Blvd. 110 Woodland Hills, CA 91367 | 818-347-9400 | www.niu-college.com

STUDENT'S RIGHT TO CANCEL



Published: January 1, 2020

Page 9 of 9



5959 Topanga Cyn Blvd. 110 Woodland Hills, CA 91367 | 818-347-9400 | www.niu-college.com

SCHOOL PERFORMANCE FACT SHEET CALENDAR YEARS 2019 & 2020

Medical Assisting - 560 Hours

On-Time Completion Rates (Graduation Rates)

Includes data for the two calendar years prior to reporting.

Calendar Year	Number of Students Who Began the Program	Students Available for Graduation	Number of On- Time Graduates	On-Time Completion Rate
2019	12	4	4	100%
2020	11	9	9	100%

Student's Initials:	
Initial only after you have h	ad sufficient time to read and understand the information.

150% TABLE OPTIONAL \

Students Completing Within 150% of the Published Program Length

Calendar	Number of Students	Students	150%	150%
Year	Who Began the Program	Available for Graduation	Graduates	Completion Rate
2019	0	0	0	0%
2020	0	0	0	0%
**20XX				
**20XY				

^{**}Included if the program is more than one year in length.

Student's Initials	: Date:	
Initial only after y	ou have had sufficient time	to read and understand the information.

Published: January 1, 2020

Page 1 of 9



5959 Topanga Cyn Blvd. 110 Woodland Hills, CA 91367 | 818-347-9400 | www.niu-college.com

Job Placement Rates (includes data for the two calendar years prior to reporting)

Calendar Year	Number of Students Who Began Program	Number of Graduates	Graduates Available for Employment	Graduates Employed in the Field	Placement Rate % Employed in the Field
2019	12	4	2	2	100%
2020	11	9	3	3	100%

You may obtain from the institution a list of the employment positions determined to be in the field for which a student received education and training. For more information, please contact NIU College at 818-347-9400.

Gainfully Employed Categories (includes data for the two calendar years prior to reporting)

Part-Time vs. Full-Time Employment

Calendar Year	Graduate Employed in the Field 20-29 Hours Per Week	Graduates Employed in the Field at Least 30 Hours Per Week	Total Graduates Employed in the Field
2019	0	2	2
2020	0	3	3

Single Position vs. Concurrent Aggregated Position

Calendar Year	Graduates Employed in the Field in a Single Position	Graduates Employed in the Field in Concurrent Aggregated Positions	Total Graduates Employed in the Field
2019	2	0	2
2020	3	0	3

Published: January 1, 2020

Page 2 of 9



5959 Topanga Cyn Blvd. 110 Woodland Hills, CA 91367 | 818-347-9400 | www.niu-college.com

Self-Employed / Freelance Positions

Calendar Year	Graduates Employed who are Self- Employed or Working Freelance	Total Graduates Employed in the Field
2019	0	0
2020	0	0

Institutional Employment

Calendar Year	Graduates Employed in the Field who are Employed by the Institution, an Employer Owned by the Institution, or an Employer who Shares Ownership with the Institution.	Total Graduates Employed in the Field
2019	0	0
2020	0	0

Student's	Initials	s: Date: _	
Initial only	, after	you have had suffic	eient time to read and understand the information.

IF the majority of graduates from this program obtain jobs in self-employment or freelance work add:

This program may result in freelance or self-employment.

- The work available to graduates of this program is usually for freelance or self-employment.
- This type of work may not be consistent.
- The period of employment can range from one day to weeks to several months.
- Hours worked in a day or week may be more or less than the traditional 8 hour work day or 40 hour work week.
- You can expect to spend unpaid time expanding your networks, advertising, promoting your services, or honing your skills.
- Once graduates begin to work freelance or are self-employed, they will be asked to provide documentation that they are employed as such so that they may be counted as placed for our job placement records.
- Students initialing this disclosure understand that either a majority or all of this school's graduates are employed in this manner and understand what comprises this work style.

Student's Initials:	Date:			
Only initial after y	ou have had sufficient t	ime to read and	understand the	information.

Published: January 1, 2020

Page 3 of 9



5959 Topanga Cyn Blvd. 110 Woodland Hills, CA 91367 | 818-347-9400 | www.niu-college.com

License Examination Passage Rates (includes data for the two calendar years prior to reporting)

First Available Exam Date	Date Exam Results Announced	Number of Graduates in Calendar Year	Number of Graduates Taking Exam	Number Who Passed Exam		Passage Rate
		N/A	N/A	N/A	N/A	N/A
		N/A	N/A	N/A	N/A	N/A

Licensure examination passage data is not available from the state agency administering the examination. We are unable to collect date from graduates.

Student's Initials:	Date:	
Initial only after you	have had sufficien	nt time to read and understand the information.

OR

Calendar Year	Number of Graduates in	Number of Graduates	Number Who Passed First	Number Who Failed First	Passage Rate
	Calendar Year	Taking Exam	Available Exam Exam	Available Exam	
2019	0	0	0	0	0
2020	0	0	0	0	0

Licensure examination passage data is not available from the state agency administering the examination. We are unable to collect date from graduates.

Student's Initials:	: Date:	
Initial only after y	ou have had sufficient time	to read and understand the information.

Published: January 1, 2020

Page 4 of 9



5959 Topanga Cyn Blvd. 110 Woodland Hills, CA 91367 | 818-347-9400 | www.niu-college.com

Salary and Wage Information (includes data for the two calendar years prior to reporting)

Annual salary and wages reported for graduates employed in the field.

Calendar Year	Graduates Available for Employment	Graduates Employed in Field	\$20,001 - \$25,000	•	•	•	No Salary Information Reported
2019	2	2	1	1	0	0	0
2020	3	3	0	3	0	0	0

A list of sources used to substantiate salary disclosures is available from the school.

Student's Initials:	Date:	
Initial only after you ha	ve had sufficie	ent time to read and understand the information.
		Cost of Educational Program
otal charges for the progra harges may be incurred if		s completing on-time in 2020: \$9,775.00 Additional not completed on-time.
Student's Initials:	Date:	
Initial only after you ha	ve had sufficio	ent time to read and understand the information.

Federal Student Loan Debt

Most recent three	The percentage of	The average amount of	The percentage of
year cohort default	enrolled students in	federal student loan debt	graduates in 2020
rate, as reported by	2020 receiving federal	of 2020 graduates who	who took out
the United State	student loans to pay	took out federal student	federal student
Department of	for this program.	loans at this institution.	loans to pay for this
Education. ¹			program.
7.3	0	0	0

¹The percentage of students who defaulted on their federal student loans is called the Cohort Default Rate (CDR). It shows the percentage of this school's students who were more than 270 days (9 months) behind on their federal student loans within three years of when the first payment was due. This is the most recent CDR reported by the U.S. Department of Education.

Published: January 1, 2020

Page 5 of 9



5959 Topanga Cyn Blvd. 110 Woodland Hills, CA 91367 | 818-347-9400 | www.niu-college.com

Student's Initials:	Date:		
Initial only after you have h	ad sufficient time to read and un	derstand the information.	
	•	nt loans. This institution does not meet the participate in federal student aid programs.	U.S.
Student's Initials	Data		
Initial only after you have h	_Date: ad sufficient time to read and un	nderstand the information.	
	placement rates, starting salaries,	ary Education. Regardless of any information or license exam passage rates, this fact she	-
may be directed to the Bure	au for Private Postsecondary Edu	hat have not been satisfactorily answered by cation at 2535 Capitol Oaks Drive, Suite 400 370-7589 or by fax (916) 263-1897.	
Student Name - Print			
Student Signature		Date	
School Official		 Date	

Published: January 1, 2020

Page 6 of 9

NIU

NIU COLLEGE

5959 Topanga Cyn Blvd. 110 Woodland Hills, CA 91367 | 818-347-9400 | www.niu-college.com

Definitions

- "Number of Students Who Began the Program" means the number of students who began a program who were scheduled to complete the program within 100% of the published program length within the reporting calendar year and excludes all students who cancelled during the cancellation period.
- "Students Available for Graduation" is the number of students who began the program minus the number of students who have died, been incarcerated, or been called to active military duty.
- "Number of On-time Graduates" is the number of students who completed the program within 100% of the published program length within the reporting calendar year.
- "On-time Completion Rate" is the number of on-time graduates divided by the number of students available for graduation.
- "150% Graduates" is the number of students who completed the program within 150% of the program length (includes on-time graduates).
- "150% Completion Rate" is the number of students who completed the program in the reported calendar year within 150% of the published program length, including on-time graduates, divided by the number of students available for graduation.
- "Graduates Available for Employment" means the number of graduates minus the number of graduates unavailable for employment.
- "Graduates Unavailable for Employment" means the graduates who, after graduation, die, become incarcerated, are called to active military duty, are international students that leave the United States or do not have a visa allowing employment in the United States, or are continuing their education in an accredited or bureau-approved postsecondary institution.
- "Graduates Employed in the Field" means graduates who beginning within six months after a student completes the applicable educational program are gainfully employed, whose employment has been reported, and for whom the institution has documented verification of employment. For occupations for which the state requires passing an examination, the six months period begins after the announcement of the examination results for the first examination available after a student completes an applicable educational program.
- "Placement Rate Employed in the Field" is calculated by dividing the number of graduates gainfully employed in the field by the number of graduates available for employment.
- "Number of Graduates Taking Exam" is the number of graduates who took the first available exam in the reported calendar year.

Published: January 1, 2020

Page 7 of 9



5959 Topanga Cyn Blvd. 110 Woodland Hills, CA 91367 | 818-347-9400 | www.niu-college.com

- "First Available Exam Date" is the date for the first available exam after a student completed a program.
- "Passage Rate" is calculated by dividing the number of graduates who passed the exam by the number of graduates who took the reported licensing exam.
- "Number Who Passed First Available Exam" is the number of graduates who took and passed the first available licensing exam after completing the program.
- "Salary" is as reported by graduate or graduate's employer.
- "No Salary Information Reported" is the number of graduates for whom, after making reasonable attempts, the school was not able to obtain salary information.


Published: January 1, 2020

Page 8 of 9



5959 Topanga Cyn Blvd. 110 Woodland Hills, CA 91367 | 818-347-9400 | www.niu-college.com

STUDENT'S RIGHT TO CANCEL



Published: January 1, 2020

Page 9 of 9



5959 Topanga Cyn Blvd. 110 Woodland Hills, CA 91367 | 818-347-9400 | www.niu-college.com

SCHOOL PERFORMANCE FACT SHEET CALENDAR YEARS 2019 & 2020

Medical Billing and Coding - 560 Hours

On-Time Completion Rates (Graduation Rates) Includes

data for the two calendar years prior to reporting.

Calendar Year	Number of Students Who Began the Program	Students Available for Graduation	Number of On- Time Graduates	On-Time Completion Rate
2019	0	0	0	0
2020	0	0	0	0

Student's Initials:	
Initial only after you have h	ad sufficient time to read and understand the information.

150% TABLE OPTIONAL \

Students Completing Within 150% of the Published Program Length

Calendar Year	Number of Students Who Began the	Students Available for	150% Graduates	150% Completion Rate
2019	Program	Graduation	0	0
2020	0	0	0	0
**20XX				
**20XY				

^{**}Included if the program is more than one year in length.

Student's Initials	:: Date:	
Initial only after y	ou have had sufficient tir	me to read and understand the information

Published: January 1, 2020

Page 1 of 9



5959 Topanga Cyn Blvd. 110 Woodland Hills, CA 91367 | 818-347-9400 | www.niu-college.com

Job Placement Rates (includes data for the two calendar years prior to reporting)

Calendar	Number of	Number of	Graduates	Graduates	Placement Rate %
Year	Students	Graduates	Available for	Employed in the	• •
	Who		Employment	Field	Field
	Began				
	Program				
2019	0	0	0	0	0
2020	0	0	0	0	0

You may obtain from the institution a list of the employment positions determined to be in the field for which a student received education and training. For more information, please contact NIU College at 818-347-9400.

Gainfully Employed Categories (includes data for the two calendar years prior to reporting)

Part-Time vs. Full-Time Employment

Calendar Year	Graduate Employed in the Field 20-29 Hours Per Week	Graduates Employed in the Field at Least 30 Hours Per Week	Total Graduates Employed in the Field
2019	0	0	0
2020	0	0	0

Single Position vs. Concurrent Aggregated Position

Calendar Year	Graduates Employed in the Field in a Single Position	Graduates Employed in the Field in Concurrent Aggregated Positions	Total Graduates Employed in the Field
2019	0	0	0
2020	0	0	0

Published: January 1, 2020

Page 2 of 9



5959 Topanga Cyn Blvd. 110 Woodland Hills, CA 91367 | 818-347-9400 | www.niu-college.com

Self-Employed / Freelance Positions

Calendar Year	Graduates Employed who are Self- Employed or Working Freelance	Total Graduates Employed in the Field
2019	0	0
2020	0	0

Institutional Employment

Calendar Year	Graduates Employed in the Field who are Employed by the Institution, an Employer Owned by the Institution, or an Employer who Shares Ownership with the Institution.	Total Graduates Employed in the Field
2019	0	0
2020	0	0

Student's	Initials	:: Date	
Initial only	after y	ou have had su	ficient time to read and understand the information.

IF the majority of graduates from this program obtain jobs in self-employment or freelance work add:

This program may result in freelance or self-employment.

- The work available to graduates of this program is usually for freelance or self-employment.
- This type of work may not be consistent.
- The period of employment can range from one day to weeks to several months.
- Hours worked in a day or week may be more or less than the traditional 8 hour work day or 40 hour work week.
- You can expect to spend unpaid time expanding your networks, advertising, promoting your services, or honing your skills.
- Once graduates begin to work freelance or are self-employed, they will be asked to provide documentation that they are employed as such so that they may be counted as placed for our job placement records.
- Students initialing this disclosure understand that either a majority or all of this school's graduates are employed in this manner and understand what comprises this work style.

Student's Initials:	Date:			
Only initial after y	ou have had sufficient t	ime to read and	understand the	information.

Published: January 1, 2020

Page 3 of 9



5959 Topanga Cyn Blvd. 110 Woodland Hills, CA 91367 | 818-347-9400 | www.niu-college.com

License Examination Passage Rates (includes data for the two calendar years prior to reporting)

First Available Exam Date	Date Exam Results Announced	Number of Graduates in Calendar Year	Number of Graduates Taking Exam	Number Who Passed Exam		Passage Rate
		N/A	N/A	N/A	N/A	N/A
		N/A	N/A	N/A	N/A	N/A

Licensure examination passage data is not available from the state agency administering the examination. We are unable to collect date from graduates.

Student's Initials:	Date:	
Initial only after you	have had sufficien	nt time to read and understand the information.

OR

Calendar Year	Number of Graduates in	Number of Graduates	Number Who Passed First	Number Who Failed First	Passage Rate
	Calendar Year	Taking Exam	Available Exam Exam	Available Exam	
2019	0	0	0	0	0
2020	0	0	0	0	0

Licensure examination passage data is not available from the state agency administering the examination. We are unable to collect date from graduates.

Student's Initials:	: Date:	
Initial only after y	ou have had sufficient time	to read and understand the information.

Published: January 1, 2020

Page 4 of 9



5959 Topanga Cyn Blvd. 110 Woodland Hills, CA 91367 | 818-347-9400 | www.niu-college.com

Salary and Wage Information (includes data for the two calendar years prior to reporting)

Annual salary and wages reported for graduates employed in the field.

Calendar Year	Graduates Available for Employment	Graduates Employed in Field	\$20,001 - \$25,000	•	•	•	No Salary Information Reported
2019	0	0	0	0	0	0	0
2020	0	0	0	0	0	0	0

A list of sources used to substantiate salary disclosures is available from the school.

Student's Initials:	Date:	
Initial only after you ha	ve had suffici	ent time to read and understand the information.
		Cost of Educational Program
Total charges for the progr may be incurred if the prog		s completing on-time in 2020: \$9,775.00 Additional charges pleted on-time.
Student's Initials: Initial only after you ha		ent time to read and understand the information.

Federal Student Loan Debt

Most recent three	The percentage of	The average amount of	The percentage of
year cohort default	enrolled students in	federal student loan debt	graduates in 2020
rate, as reported by	2020 receiving federal	of 2020 graduates who	who took out
the United State	student loans to pay	took out federal student	federal student
Department of	for this program.	loans at this institution.	loans to pay for this
Education. ¹			program.
7.3	0	0	0

¹The percentage of students who defaulted on their federal student loans is called the Cohort Default Rate (CDR). It shows the percentage of this school's students who were more than 270 days (9 months) behind on their federal student loans within three years of when the first payment was due. This is the most recent CDR reported by the U.S. Department of Education.

Published: January 1, 2020

Page 5 of 9



5959 Topanga Cyn Blvd. 110 Woodland Hills, CA 91367 | 818-347-9400 | www.niu-college.com

Student's Initials:		
Initial only after you have h	ad sufficient time to read and understan	d the information.
	are not eligible for federal student loans. eria that would allow its students to particip	
Student's Initials: Initial only after you have h	_ Date:ad sufficient time to read and understan	d the information.
	placement rates, starting salaries, or licens	ation. Regardless of any information you may have se exam passage rates, this fact sheet contains the
may be directed to the Burea		e not been satisfactorily answered by the institution t 2535 Capitol Oaks Drive, Suite 400, Sacramento, 9 or by fax (916) 263-1897.
Student Name - Print		
Student Signature		Date
School Official		Date

Published: January 1, 2020

Page 6 of 9

NIU

NIU COLLEGE

5959 Topanga Cyn Blvd. 110 Woodland Hills, CA 91367 | 818-347-9400 | www.niu-college.com

Definitions

- "Number of Students Who Began the Program" means the number of students who began a program who were scheduled to complete the program within 100% of the published program length within the reporting calendar year and excludes all students who cancelled during the cancellation period.
- "Students Available for Graduation" is the number of students who began the program minus the number of students who have died, been incarcerated, or been called to active military duty.
- "Number of On-time Graduates" is the number of students who completed the program within 100% of the published program length within the reporting calendar year.
- "On-time Completion Rate" is the number of on-time graduates divided by the number of students available for graduation.
- "150% Graduates" is the number of students who completed the program within 150% of the program length (includes on-time graduates).
- "150% Completion Rate" is the number of students who completed the program in the reported calendar year within 150% of the published program length, including on-time graduates, divided by the number of students available for graduation.
- "Graduates Available for Employment" means the number of graduates minus the number of graduates unavailable for employment.
- "Graduates Unavailable for Employment" means the graduates who, after graduation, die, become incarcerated, are called to active military duty, are international students that leave the United States or do not have a visa allowing employment in the United States, or are continuing their education in an accredited or bureau-approved postsecondary institution.
- "Graduates Employed in the Field" means graduates who beginning within six months after a student completes the applicable educational program are gainfully employed, whose employment has been reported, and for whom the institution has documented verification of employment. For occupations for which the state requires passing an examination, the six months period begins after the announcement of the examination results for the first examination available after a student completes an applicable educational program.
- "Placement Rate Employed in the Field" is calculated by dividing the number of graduates gainfully employed in the field by the number of graduates available for employment.
- "Number of Graduates Taking Exam" is the number of graduates who took the first available exam in the reported calendar year.

Published: January 1, 2020

Page 7 of 9



5959 Topanga Cyn Blvd. 110 Woodland Hills, CA 91367 | 818-347-9400 | www.niu-college.com

- "First Available Exam Date" is the date for the first available exam after a student completed a program.
- "Passage Rate" is calculated by dividing the number of graduates who passed the exam by the number of graduates who took the reported licensing exam.
- "Number Who Passed First Available Exam" is the number of graduates who took and passed the first available licensing exam after completing the program.
- "Salary" is as reported by graduate or graduate's employer.
- "No Salary Information Reported" is the number of graduates for whom, after making reasonable attempts, the school was not able to obtain salary information.


Published: January 1, 2020

Page 8 of 9



5959 Topanga Cyn Blvd. 110 Woodland Hills, CA 91367 | 818-347-9400 | www.niu-college.com

STUDENT'S RIGHT TO CANCEL



Published: January 1, 2020

Page 9 of 9



5959 Topanga Cyn Blvd. 110 Woodland Hills, CA 91367 | 818-347-9400 | www.niu-college.com

SCHOOL PERFORMANCE FACT SHEET CALENDAR YEARS 2019 & 2020

Medical Billing - 240 Hours

On-Time Completion Rates (Graduation Rates) Includes

data for the two calendar years prior to reporting.

Calendar Year	Number of Students Who Began the Program	Students Available for Graduation	Number of On- Time Graduates	On-Time Completion Rate
2019	0	0	0	0
2020	0	0	0	0

Student's Init	ials:	Date:
Initial only aft	ter you have ha	d sufficient time to read and understand the information.

150% TABLE OPTIONAL \

Students Completing Within 150% of the Published Program Length

Calendar Year	Number of Students Who Began the	Students Available for	150% Graduates	150% Completion Rate
2019	Program	Graduation	0	0
	0	0	0	0
2020	0	0	U	0
**20XX				
**20XY				

^{**}Included if the program is more than one year in length.

Student's Initials	: Date:	
Initial only after y	ou have had sufficient time t	o read and understand the information.

Published: January 1, 2020

Page 1 of 9



5959 Topanga Cyn Blvd. 110 Woodland Hills, CA 91367 | 818-347-9400 | www.niu-college.com

Job Placement Rates (includes data for the two calendar years prior to reporting)

Calendar	Number of	Number of	Graduates	Graduates	Placement Rate %
Year	Students	Graduates	Available for	Employed in the	• •
	Who		Employment	Field	Field
	Began				
	Program				
2019	0	0	0	0	0
2020	0	0	0	0	0

You may obtain from the institution a list of the employment positions determined to be in the field for which a student received education and training. For more information, please contact NIU College at 818-347-9400.

Gainfully Employed Categories (includes data for the two calendar years prior to reporting)

Part-Time vs. Full-Time Employment

Calendar Year	Graduate Employed in the Field 20-29 Hours Per Week	Graduates Employed in the Field at Least 30 Hours Per Week	Total Graduates Employed in the Field
2019	0	0	0
2020	0	0	0

Single Position vs. Concurrent Aggregated Position

Calendar Year		Graduates Employed in the Field in a Single Position	Graduates Employed in the Field in Concurrent Aggregated Positions	Total Graduates Employed in the Field
	2019	0	0	0
	2020	0	0	0

Published: January 1, 2020

Page 2 of 9



5959 Topanga Cyn Blvd. 110 Woodland Hills, CA 91367 | 818-347-9400 | www.niu-college.com

Self-Employed / Freelance Positions

Calendar Year	Graduates Employed who are Self- Employed or Working Freelance	Total Graduates Employed in the Field
2019	0	0
2020	0	0

Institutional Employment

Calendar Year	Graduates Employed in the Field who are Employed by the Institution, an Employer Owned by the Institution, or an Employer who Shares Ownership with the Institution.	Total Graduates Employed in the Field
2019	0	0
2020	0	0

Student's	Initials	:: Date	
Initial only	after y	ou have had su	ficient time to read and understand the information.

IF the majority of graduates from this program obtain jobs in self-employment or freelance work add:

This program may result in freelance or self-employment.

- The work available to graduates of this program is usually for freelance or self-employment.
- This type of work may not be consistent.
- The period of employment can range from one day to weeks to several months.
- Hours worked in a day or week may be more or less than the traditional 8 hour work day or 40 hour work week.
- You can expect to spend unpaid time expanding your networks, advertising, promoting your services, or honing your skills.
- Once graduates begin to work freelance or are self-employed, they will be asked to provide documentation that they are employed as such so that they may be counted as placed for our job placement records.
- Students initialing this disclosure understand that either a majority or all of this school's graduates are employed in this manner and understand what comprises this work style.

Student's Initials:	Date:			
Only initial after y	ou have had sufficient t	ime to read and	understand the	information.

Published: January 1, 2020

Page 3 of 9



5959 Topanga Cyn Blvd. 110 Woodland Hills, CA 91367 | 818-347-9400 | www.niu-college.com

License Examination Passage Rates (includes data for the two calendar years prior to reporting)

First Available Exam Date	Date Exam Results Announced	Number of Graduates in Calendar Year	Number of Graduates Taking Exam	Number Who Passed Exam		Passage Rate
		N/A	N/A	N/A	N/A	N/A
		N/A	N/A	N/A	N/A	N/A

Licensure examination passage data is not available from the state agency administering the examination. We are unable to collect date from graduates.

Student's Initials:	Date:	
Initial only after you	have had sufficien	nt time to read and understand the information.

OR

Calendar Year	Number of Graduates in	Number of Graduates	Number Who Passed First	Number Who Failed First	Passage Rate
	Calendar Year	Taking Exam	Available Exam Exam	Available Exam	
2019	0	0	0	0	0
2020	0	0	0	0	0

Licensure examination passage data is not available from the state agency administering the examination. We are unable to collect date from graduates.

Student's Initials:	: Date:	
Initial only after y	ou have had sufficient time	to read and understand the information.

Published: January 1, 2020

Page 4 of 9



5959 Topanga Cyn Blvd. 110 Woodland Hills, CA 91367 | 818-347-9400 | www.niu-college.com

Salary and Wage Information (includes data for the two calendar years prior to reporting)

Annual salary and wages reported for graduates employed in the field.

Calendar Year	Graduates Available for Employment	Graduates Employed in Field	\$20,001 - \$25,000	•	•	•	No Salary Information Reported
2019	0	0	0	0	0	0	0
2020	0	0	0	0	0	0	0

A list of sources used to substantiate salary disclosures is available from the school.

Initial only after you have	e had sufficient time to read and understand	the information.
	Cost of Educational Prog	<u>ram</u>
Total charges for the program be incurred if the program is	n for students completing on-time in 2020: \$4,9. not completed on-time.	25.00 Additional charges may
Student's Initials:	Date:	

Initial only after you have had sufficient time to read and understand the information.

Federal Student Loan Debt

Most recent three	The percentage of	The average amount of	The percentage of
year cohort default	enrolled students in	federal student loan debt	graduates in 2020
rate, as reported by	2020 receiving federal	of 2020 graduates who	who took out
the United State	student loans to pay	took out federal student	federal student
Department of	for this program.	loans at this institution.	loans to pay for this
Education. ¹			program.
7.3	0	0	0

¹The percentage of students who defaulted on their federal student loans is called the Cohort Default Rate (CDR). It shows the percentage of this school's students who were more than 270 days (9 months) behind on their federal student loans within three years of when the first payment was due. This is the most recent CDR reported by the U.S. Department of Education.

Published: January 1, 2020

Page 5 of 9



5959 Topanga Cyn Blvd. 110 Woodland Hills, CA 91367 | 818-347-9400 | www.niu-college.com

Student's Initials:		
Initial only after you have h	ad sufficient time to read and understan	d the information.
	are not eligible for federal student loans. eria that would allow its students to particip	
Student's Initials: Initial only after you have h	_ Date:ad sufficient time to read and understan	d the information.
	placement rates, starting salaries, or licens	ation. Regardless of any information you may have se exam passage rates, this fact sheet contains the
may be directed to the Burea		e not been satisfactorily answered by the institution t 2535 Capitol Oaks Drive, Suite 400, Sacramento, 9 or by fax (916) 263-1897.
Student Name - Print		
Student Signature		Date
School Official		Date

Published: January 1, 2020

Page 6 of 9

NIU

NIU COLLEGE

5959 Topanga Cyn Blvd. 110 Woodland Hills, CA 91367 | 818-347-9400 | www.niu-college.com

Definitions

- "Number of Students Who Began the Program" means the number of students who began a program who were scheduled to complete the program within 100% of the published program length within the reporting calendar year and excludes all students who cancelled during the cancellation period.
- "Students Available for Graduation" is the number of students who began the program minus the number of students who have died, been incarcerated, or been called to active military duty.
- "Number of On-time Graduates" is the number of students who completed the program within 100% of the published program length within the reporting calendar year.
- "On-time Completion Rate" is the number of on-time graduates divided by the number of students available for graduation.
- "150% Graduates" is the number of students who completed the program within 150% of the program length (includes on-time graduates).
- "150% Completion Rate" is the number of students who completed the program in the reported calendar year within 150% of the published program length, including on-time graduates, divided by the number of students available for graduation.
- "Graduates Available for Employment" means the number of graduates minus the number of graduates unavailable for employment.
- "Graduates Unavailable for Employment" means the graduates who, after graduation, die, become incarcerated, are called to active military duty, are international students that leave the United States or do not have a visa allowing employment in the United States, or are continuing their education in an accredited or bureau-approved postsecondary institution.
- "Graduates Employed in the Field" means graduates who beginning within six months after a student completes the applicable educational program are gainfully employed, whose employment has been reported, and for whom the institution has documented verification of employment. For occupations for which the state requires passing an examination, the six months period begins after the announcement of the examination results for the first examination available after a student completes an applicable educational program.
- "Placement Rate Employed in the Field" is calculated by dividing the number of graduates gainfully employed in the field by the number of graduates available for employment.
- "Number of Graduates Taking Exam" is the number of graduates who took the first available exam in the reported calendar year.

Published: January 1, 2020

Page 7 of 9



5959 Topanga Cyn Blvd. 110 Woodland Hills, CA 91367 | 818-347-9400 | www.niu-college.com

- "First Available Exam Date" is the date for the first available exam after a student completed a program.
- "Passage Rate" is calculated by dividing the number of graduates who passed the exam by the number of graduates who took the reported licensing exam.
- "Number Who Passed First Available Exam" is the number of graduates who took and passed the first available licensing exam after completing the program.
- "Salary" is as reported by graduate or graduate's employer.
- "No Salary Information Reported" is the number of graduates for whom, after making reasonable attempts, the school was not able to obtain salary information.


Published: January 1, 2020

Page 8 of 9



5959 Topanga Cyn Blvd. 110 Woodland Hills, CA 91367 | 818-347-9400 | www.niu-college.com

STUDENT'S RIGHT TO CANCEL



Published: January 1, 2020

Page 9 of 9



5959 Topanga Cyn Blvd. 110 Woodland Hills, CA 91367 | 818-347-9400 | www.niu-college.com

SCHOOL PERFORMANCE FACT SHEET CALENDAR YEARS 2019 & 2020

Medical Coding - 240 Hours

On-Time Completion Rates (Graduation Rates) Includes

data for the two calendar years prior to reporting.

Calendar Year	Number of Students Who Began the Program	Students Available for Graduation	Number of On- Time Graduates	On-Time Completion Rate
2019	0	0	0	0
2020	0	0	0	0

Student's Initials	:: Date:	
Initial only after y	ou have had sufficie	at time to read and understand the information.

150% TABLE OPTIONAL \

Students Completing Within 150% of the Published Program Length

Calendar Year	Number of Students Who Began the	Students Available for	150% Graduates	150% Completion Rate
2019	Program	Graduation	0	0
	0	0	0	0
2020	0	0	U	0
**20XX				
**20XY				

^{**}Included if the program is more than one year in length.

Student's Initials	s: Date:	
Initial only after	you have had sufficient time t	o read and understand the information.

Published: January 1, 2020

Page 1 of 9



5959 Topanga Cyn Blvd. 110 Woodland Hills, CA 91367 | 818-347-9400 | www.niu-college.com

Job Placement Rates (includes data for the two calendar years prior to reporting)

Calendar	Number of	Number of	Graduates	Graduates	Placement Rate %
Year	Students	Graduates	Available for	Employed in the	• •
	Who		Employment	Field	Field
	Began				
	Program				
2019	0	0	0	0	0
2020	0	0	0	0	0

You may obtain from the institution a list of the employment positions determined to be in the field for which a student received education and training. For more information, please contact NIU College at 818-347-9400.

Gainfully Employed Categories (includes data for the two calendar years prior to reporting)

Part-Time vs. Full-Time Employment

Calendar Year	Graduate Employed in the Field 20-29 Hours Per Week	Graduates Employed in the Field at Least 30 Hours Per Week	Total Graduates Employed in the Field
2019	0	0	0
2020	0	0	0

Single Position vs. Concurrent Aggregated Position

Calendar Year	Graduates Employed in the Field in a Single Position	Graduates Employed in the Field in Concurrent Aggregated Positions	Total Graduates Employed in the Field
2019	0	0	0
2020	0	0	0

Published: January 1, 2020

Page 2 of 9



5959 Topanga Cyn Blvd. 110 Woodland Hills, CA 91367 | 818-347-9400 | www.niu-college.com

Self-Employed / Freelance Positions

Calendar Year	Graduates Employed who are Self- Employed or Working Freelance	Total Graduates Employed in the Field
2019	0	0
2020	0	0

Institutional Employment

Calendar Year	Graduates Employed in the Field who are Employed by the Institution, an Employer Owned by the Institution, or an Employer who Shares Ownership with the Institution.	Total Graduates Employed in the Field
2019	0	0
2020	0	0

Student's	Initials	s: Date: _	
Initial only	, after	you have had suffic	eient time to read and understand the information.

IF the majority of graduates from this program obtain jobs in self-employment or freelance work add:

This program may result in freelance or self-employment.

- The work available to graduates of this program is usually for freelance or self-employment.
- This type of work may not be consistent.
- The period of employment can range from one day to weeks to several months.
- Hours worked in a day or week may be more or less than the traditional 8 hour work day or 40 hour work week.
- You can expect to spend unpaid time expanding your networks, advertising, promoting your services, or honing your skills.
- Once graduates begin to work freelance or are self-employed, they will be asked to provide documentation that they are employed as such so that they may be counted as placed for our job placement records.
- Students initialing this disclosure understand that either a majority or all of this school's graduates are employed in this manner and understand what comprises this work style.

Student's Initials:	Date:			
Only initial after y	ou have had sufficient t	ime to read and	understand the	information.

Published: January 1, 2020

Page 3 of 9



5959 Topanga Cyn Blvd. 110 Woodland Hills, CA 91367 | 818-347-9400 | www.niu-college.com

License Examination Passage Rates (includes data for the two calendar years prior to reporting)

First Available Exam Date	Date Exam Results Announced	Number of Graduates in Calendar Year	Number of Graduates Taking Exam	Number Who Passed Exam		Passage Rate
		N/A	N/A	N/A	N/A	N/A
		N/A	N/A	N/A	N/A	N/A

Licensure examination passage data is not available from the state agency administering the examination. We are unable to collect date from graduates.

Student's Initials:	Date:	
Initial only after you	have had sufficien	nt time to read and understand the information.

OR

Calendar Year	Number of Graduates in	Number of Graduates	Number Who Passed First	Number Who Failed First	Passage Rate
	Calendar Year	Taking Exam	Available Exam Exam	Available Exam	
2019	0	0	0	0	0
2020	0	0	0	0	0

Licensure examination passage data is not available from the state agency administering the examination. We are unable to collect date from graduates.

Student's Initials:	: Date:	
Initial only after y	ou have had sufficient time	to read and understand the information.

Published: January 1, 2020

Page 4 of 9



5959 Topanga Cyn Blvd. 110 Woodland Hills, CA 91367 | 818-347-9400 | www.niu-college.com

Salary and Wage Information (includes data for the two calendar years prior to reporting)

Annual salary and wages reported for graduates employed in the field.

Calendar Year	Graduates Available for Employment	Graduates Employed in Field	\$20,001 - \$25,000	•	•	•	No Salary Information Reported
2019	0	0	0	0	0	0	0
2020	0	0	0	0	0	0	0

A list of sources used to substantiate salary disclosures is available from the school.

Initial only after you have	e had sufficient time to read and understand	the information.
	Cost of Educational Prog	<u>ram</u>
Total charges for the program be incurred if the program is	n for students completing on-time in 2020: \$4,9. not completed on-time.	25.00 Additional charges may
Student's Initials:	Date:	

Initial only after you have had sufficient time to read and understand the information.

Federal Student Loan Debt

Most recent three	The percentage of	The average amount of	The percentage of
year cohort default	enrolled students in	federal student loan debt	graduates in 2020
rate, as reported by	2020 receiving federal	of 2020 graduates who	who took out
the United State	student loans to pay	took out federal student	federal student
Department of	for this program.	loans at this institution.	loans to pay for this
Education. ¹			program.
7.3	0	0	0

¹The percentage of students who defaulted on their federal student loans is called the Cohort Default Rate (CDR). It shows the percentage of this school's students who were more than 270 days (9 months) behind on their federal student loans within three years of when the first payment was due. This is the most recent CDR reported by the U.S. Department of Education.

Published: January 1, 2020

Page 5 of 9



5959 Topanga Cyn Blvd. 110 Woodland Hills, CA 91367 | 818-347-9400 | www.niu-college.com

Student's Initials:		
Initial only after you have h	ad sufficient time to read and understan	d the information.
	are not eligible for federal student loans. eria that would allow its students to particip	
Student's Initials: Initial only after you have h	_ Date:ad sufficient time to read and understan	d the information.
	placement rates, starting salaries, or licens	ation. Regardless of any information you may have se exam passage rates, this fact sheet contains the
may be directed to the Burea		e not been satisfactorily answered by the institution t 2535 Capitol Oaks Drive, Suite 400, Sacramento, 9 or by fax (916) 263-1897.
Student Name - Print		
Student Signature		Date
School Official		Date

Published: January 1, 2020

Page 6 of 9

NIU

NIU COLLEGE

5959 Topanga Cyn Blvd. 110 Woodland Hills, CA 91367 | 818-347-9400 | www.niu-college.com

Definitions

- "Number of Students Who Began the Program" means the number of students who began a program who were scheduled to complete the program within 100% of the published program length within the reporting calendar year and excludes all students who cancelled during the cancellation period.
- "Students Available for Graduation" is the number of students who began the program minus the number of students who have died, been incarcerated, or been called to active military duty.
- "Number of On-time Graduates" is the number of students who completed the program within 100% of the published program length within the reporting calendar year.
- "On-time Completion Rate" is the number of on-time graduates divided by the number of students available for graduation.
- "150% Graduates" is the number of students who completed the program within 150% of the program length (includes on-time graduates).
- "150% Completion Rate" is the number of students who completed the program in the reported calendar year within 150% of the published program length, including on-time graduates, divided by the number of students available for graduation.
- "Graduates Available for Employment" means the number of graduates minus the number of graduates unavailable for employment.
- "Graduates Unavailable for Employment" means the graduates who, after graduation, die, become incarcerated, are called to active military duty, are international students that leave the United States or do not have a visa allowing employment in the United States, or are continuing their education in an accredited or bureau-approved postsecondary institution.
- "Graduates Employed in the Field" means graduates who beginning within six months after a student completes the applicable educational program are gainfully employed, whose employment has been reported, and for whom the institution has documented verification of employment. For occupations for which the state requires passing an examination, the six months period begins after the announcement of the examination results for the first examination available after a student completes an applicable educational program.
- "Placement Rate Employed in the Field" is calculated by dividing the number of graduates gainfully employed in the field by the number of graduates available for employment.
- "Number of Graduates Taking Exam" is the number of graduates who took the first available exam in the reported calendar year.

Published: January 1, 2020

Page 7 of 9



5959 Topanga Cyn Blvd. 110 Woodland Hills, CA 91367 | 818-347-9400 | www.niu-college.com

- "First Available Exam Date" is the date for the first available exam after a student completed a program.
- "Passage Rate" is calculated by dividing the number of graduates who passed the exam by the number of graduates who took the reported licensing exam.
- "Number Who Passed First Available Exam" is the number of graduates who took and passed the first available licensing exam after completing the program.
- "Salary" is as reported by graduate or graduate's employer.
- "No Salary Information Reported" is the number of graduates for whom, after making reasonable attempts, the school was not able to obtain salary information.


Published: January 1, 2020

Page 8 of 9



5959 Topanga Cyn Blvd. 110 Woodland Hills, CA 91367 | 818-347-9400 | www.niu-college.com

STUDENT'S RIGHT TO CANCEL



Published: January 1, 2020

Page 9 of 9



5959 Topanga Cyn Blvd. 110 Woodland Hills, CA 91367 | 818-347-9400 | www.niu-college.com

SCHOOL PERFORMANCE FACT SHEET CALENDAR YEARS 2019 & 2020

Nurse Assistant - 160 Hours

On-Time Completion Rates (Graduation Rates) Includes

data for the two calendar years prior to reporting.

Calendar Year	Number of Students Who Began the Program	Students Available for Graduation	Number of On- Time Graduates	On-Time Completion Rate
2019	3	3	3	100%
2020	133	120	120	91%

Student's Initials	: Date:	
Initial only after y	ou have had sufficient tin	ne to read and understand the information.

150% TABLE OPTIONAL \

Students Completing Within 150% of the Published Program Length

Calendar Year	Number of Students Who Began the Program	Students Available for Graduation	150% Graduates	150% Completion Rate
2019	0	0	0	0%
2020	0	0	0	0%
**20XX				
**20XY				

^{**}Included if the program is more than one year in length.

Student's Initials	: Date:	
Initial only after y	ou have had sufficient time to	read and understand the information.

Published: January 1, 2020

Page 1 of 9



5959 Topanga Cyn Blvd. 110 Woodland Hills, CA 91367 | 818-347-9400 | www.niu-college.com

Job Placement Rates (includes data for the two calendar years prior to reporting)

Calendar Year	Number of Students Who Began Program	Number of Graduates	Graduates Available for Employment	Graduates Employed in the Field	Placement Rate % Employed in the Field
2019	3	3	3	3	100%
2020	133	120	102	102	85%

You may obtain from the institution a list of the employment positions determined to be in the field for which a student received education and training. For more information, please contact NIU College at 818-347-9400.

Gainfully Employed Categories (includes data for the two calendar years prior to reporting)

Part-Time vs. Full-Time Employment

Calendar Year	Graduate Employed in the Field 20-29 Hours Per Week	Graduates Employed in the Field at Least 30 Hours Per Week	Total Graduates Employed in the Field
2019	0	3	3
2020	0	102	102

Single Position vs. Concurrent Aggregated Position

Calendar Year	Graduates Employed in the Field in a Single Position	Graduates Employed in the Field in Concurrent Aggregated Positions	Total Graduates Employed in the Field
2019	3	0	3
2020	102	0	102

Published: January 1, 2020

Page 2 of 9



5959 Topanga Cyn Blvd. 110 Woodland Hills, CA 91367 | 818-347-9400 | www.niu-college.com

Self-Employed / Freelance Positions

Calendar Year	Graduates Employed who are Self- Employed or Working Freelance	Total Graduates Employed in the Field
2019	0	0
2020	0	0

Institutional Employment

Calendar Year	Graduates Employed in the Field who are Employed by the Institution, an Employer Owned by the Institution, or an Employer who Shares Ownership with the Institution.	Total Graduates Employed in the Field
2019	0	0
2020	0	0

Student's	Initials	s: Date: _	
Initial only	, after	you have had suffic	eient time to read and understand the information.

IF the majority of graduates from this program obtain jobs in self-employment or freelance work add:

This program may result in freelance or self-employment.

- The work available to graduates of this program is usually for freelance or self-employment.
- This type of work may not be consistent.
- The period of employment can range from one day to weeks to several months.
- Hours worked in a day or week may be more or less than the traditional 8 hour work day or 40 hour work week.
- You can expect to spend unpaid time expanding your networks, advertising, promoting your services, or honing your skills.
- Once graduates begin to work freelance or are self-employed, they will be asked to provide documentation that they are employed as such so that they may be counted as placed for our job placement records.
- Students initialing this disclosure understand that either a majority or all of this school's graduates are employed in this manner and understand what comprises this work style.

Student's Initials:	Date:			
Only initial after y	ou have had sufficient t	ime to read and	understand the	information.

Published: January 1, 2020

Page 3 of 9



5959 Topanga Cyn Blvd. 110 Woodland Hills, CA 91367 | 818-347-9400 | www.niu-college.com

<u>License Examination Passage Rates (includes data for the two calendar years prior to reporting)</u>

First Available Exam Date	Date Exam Results Announced	Number of Graduates in Calendar Year	Number of Graduates Taking Exam	Number Who Passed Exam		Passage Rate
		3	3	3	0	100%
		120	118	102	16	86%

Licensure examination passage data is not available from the state agency administering the examination. We are unable to collect date from graduates.

Student's Initials:	_ Date:
Initial only after you have I	nad sufficient time to read and understand the information.

OR

Calendar Year	Number of Graduates in Calendar Year	Number of Graduates Taking Exam	Number Who Passed First Available Exam Exam	Number Who Failed First Available Exam	Passage Rate
2019	3	3	3	0	100%
2020	120	118	102	16	86%

Licensure examination passage data is not available from the state agency administering the examination. We are unable to collect date from graduates.

Student's Initials:	: Date:		
Initial only after y	ou have had sufficient tir	me to read and understand th	he information.

Published: January 1, 2020

Page 4 of 9



5959 Topanga Cyn Blvd. 110 Woodland Hills, CA 91367 | 818-347-9400 | www.niu-college.com

Salary and Wage Information (includes data for the two calendar years prior to reporting)

Annual salary and wages reported for graduates employed in the field.

Calendar Year	Graduates Available for Employment	Graduates Employed in Field	\$20,001 - \$25,000	•	\$40,001 - \$45,000	•	No Salary Information Reported
2019	3	3	3	2	0	0	1
2020	102	102	0	1	88	0	13

A list of sources used to substantiate salary disclosures is available from the school.

Student's Initials: Initial only after you ha	ent time to read and understand the information.
	Cost of Educational Program
Total charges for the program is n	completing on-time in 2020: \$2,300.00 Additional charges may be n-time.
Student's Initials: Initial only after you ha	ent time to read and understand the information.

Federal Student Loan Debt

Mo	ost recent three	The percentage of	The average amount of	The percentage of
yea	ar cohort default	enrolled students in	federal student loan debt	graduates in 2020
rate	e, as reported by	2020 receiving federal	of 2020 graduates who	who took out
th	ne United State	student loans to pay	took out federal student	federal student
	Department of	for this program.	loans at this institution.	loans to pay for this
	Education. ¹			program.
	7.3	0	0	0

¹The percentage of students who defaulted on their federal student loans is called the Cohort Default Rate (CDR). It shows the percentage of this school's students who were more than 270 days (9 months) behind on their federal student loans within three years of when the first payment was due. This is the most recent CDR reported by the U.S. Department of Education.

Published: January 1, 2020

Page 5 of 9



5959 Topanga Cyn Blvd. 110 Woodland Hills, CA 91367 | 818-347-9400 | www.niu-college.com

Student's Initials:	Date:		
Initial only after you have h	ad sufficient time to read and un	derstand the information.	
	•	nt loans. This institution does not meet the participate in federal student aid programs.	U.S.
Student's Initials	Data		
Initial only after you have h	_Date: ad sufficient time to read and un	nderstand the information.	
	placement rates, starting salaries,	ary Education. Regardless of any information or license exam passage rates, this fact she	-
may be directed to the Bure	au for Private Postsecondary Edu	hat have not been satisfactorily answered by cation at 2535 Capitol Oaks Drive, Suite 400 370-7589 or by fax (916) 263-1897.	
Student Name - Print			
Student Signature		Date	
School Official		 Date	

Published: January 1, 2020

Page 6 of 9

NIU

NIU COLLEGE

5959 Topanga Cyn Blvd. 110 Woodland Hills, CA 91367 | 818-347-9400 | www.niu-college.com

Definitions

- "Number of Students Who Began the Program" means the number of students who began a program who were scheduled to complete the program within 100% of the published program length within the reporting calendar year and excludes all students who cancelled during the cancellation period.
- "Students Available for Graduation" is the number of students who began the program minus the number of students who have died, been incarcerated, or been called to active military duty.
- "Number of On-time Graduates" is the number of students who completed the program within 100% of the published program length within the reporting calendar year.
- "On-time Completion Rate" is the number of on-time graduates divided by the number of students available for graduation.
- "150% Graduates" is the number of students who completed the program within 150% of the program length (includes on-time graduates).
- "150% Completion Rate" is the number of students who completed the program in the reported calendar year within 150% of the published program length, including on-time graduates, divided by the number of students available for graduation.
- "Graduates Available for Employment" means the number of graduates minus the number of graduates unavailable for employment.
- "Graduates Unavailable for Employment" means the graduates who, after graduation, die, become incarcerated, are called to active military duty, are international students that leave the United States or do not have a visa allowing employment in the United States, or are continuing their education in an accredited or bureau-approved postsecondary institution.
- "Graduates Employed in the Field" means graduates who beginning within six months after a student completes the applicable educational program are gainfully employed, whose employment has been reported, and for whom the institution has documented verification of employment. For occupations for which the state requires passing an examination, the six months period begins after the announcement of the examination results for the first examination available after a student completes an applicable educational program.
- "Placement Rate Employed in the Field" is calculated by dividing the number of graduates gainfully employed in the field by the number of graduates available for employment.
- "Number of Graduates Taking Exam" is the number of graduates who took the first available exam in the reported calendar year.

Published: January 1, 2020

Page 7 of 9



5959 Topanga Cyn Blvd. 110 Woodland Hills, CA 91367 | 818-347-9400 | www.niu-college.com

- "First Available Exam Date" is the date for the first available exam after a student completed a program.
- "Passage Rate" is calculated by dividing the number of graduates who passed the exam by the number of graduates who took the reported licensing exam.
- "Number Who Passed First Available Exam" is the number of graduates who took and passed the first available licensing exam after completing the program.
- "Salary" is as reported by graduate or graduate's employer.
- "No Salary Information Reported" is the number of graduates for whom, after making reasonable attempts, the school was not able to obtain salary information.


Published: January 1, 2020

Page 8 of 9



5959 Topanga Cyn Blvd. 110 Woodland Hills, CA 91367 | 818-347-9400 | www.niu-college.com

STUDENT'S RIGHT TO CANCEL



Published: January 1, 2020

Page 9 of 9



5959 Topanga Cyn Blvd. 110 Woodland Hills, CA 91367 | 818-347-9400 | www.niu-college.com

SCHOOL PERFORMANCE FACT SHEET CALENDAR YEARS 2019 & 2020

Paralegal - 419 Hours

On-Time Completion Rates (Graduation Rates)

Includes data for the two calendar years prior to reporting.

Calendar Year	Number of Students Who Began the Program	Students Available for Graduation	Number of On- Time Graduates	On-Time Completion Rate
2019	5	5	5	100%
2020	6	6	6	100%

Student's Initials	: Date:	
Initial only after y	ou have had sufficient tin	ne to read and understand the information.

150% TABLE OPTIONAL \

Students Completing Within 150% of the Published Program Length

Calendar Year	Number of Students Who Began the	Students Available for	150% Graduates	150% Completion Rate
2019	Program	Graduation	0	0
	0	0	0	0
2020	0	0	U	0
**20XX				
**20XY				

^{**}Included if the program is more than one year in length.

Student's Initials	:: Date:		
Initial only after y	ou have had sufficient ti	me to read and understand	the information.

Published: January 1, 2020

Page 1 of 9



5959 Topanga Cyn Blvd. 110 Woodland Hills, CA 91367 | 818-347-9400 | www.niu-college.com

Job Placement Rates (includes data for the two calendar years prior to reporting)

Calendar Year	Number of Students Who Began Program	Number of Graduates	Graduates Available for Employment	Graduates Employed in the Field	Placement Rate % Employed in the Field
2019	5	5	5	4	80%
2020	6	6	4	4	100%

You may obtain from the institution a list of the employment positions determined to be in the field for which a student received education and training. For more information, please contact NIU College at 818-347-9400.

Gainfully Employed Categories (includes data for the two calendar years prior to reporting)

Part-Time vs. Full-Time Employment

Calendar Year	Graduate Employed in the Field 20-29 Hours Per Week	Graduates Employed in the Field at Least 30 Hours Per Week	Total Graduates Employed in the Field
2019	0	4	4
2020	0	4	4

Single Position vs. Concurrent Aggregated Position

Calendar Year	Graduates Employed in the Field in a Single Position	Graduates Employed in the Field in Concurrent Aggregated Positions	Total Graduates Employed in the Field
2019	4	0	4
2020	4	0	4

Published: January 1, 2020

Page 2 of 9



5959 Topanga Cyn Blvd. 110 Woodland Hills, CA 91367 | 818-347-9400 | www.niu-college.com

Self-Employed / Freelance Positions

Calendar Year	Graduates Employed who are Self- Employed or Working Freelance	Total Graduates Employed in the Field
2019	0	0
2020	0	0

Institutional Employment

Calendar Year	Graduates Employed in the Field who are Employed by the Institution, an Employer Owned by the Institution, or an Employer who Shares Ownership with the Institution.	Total Graduates Employed in the Field
2019	0	0
2020	0	0

Student's	Initials	s: Date: _	
Initial only	, after	you have had suffic	eient time to read and understand the information.

IF the majority of graduates from this program obtain jobs in self-employment or freelance work add:

This program may result in freelance or self-employment.

- The work available to graduates of this program is usually for freelance or self-employment.
- This type of work may not be consistent.
- The period of employment can range from one day to weeks to several months.
- Hours worked in a day or week may be more or less than the traditional 8 hour work day or 40 hour work week.
- You can expect to spend unpaid time expanding your networks, advertising, promoting your services, or honing your skills.
- Once graduates begin to work freelance or are self-employed, they will be asked to provide documentation that they are employed as such so that they may be counted as placed for our job placement records.
- Students initialing this disclosure understand that either a majority or all of this school's graduates are employed in this manner and understand what comprises this work style.

Student's Initials:	Date:			
Only initial after y	ou have had sufficient t	ime to read and	understand the	information.

Published: January 1, 2020

Page 3 of 9



5959 Topanga Cyn Blvd. 110 Woodland Hills, CA 91367 | 818-347-9400 | www.niu-college.com

License Examination Passage Rates (includes data for the two calendar years prior to reporting)

First Available Exam Date	Date Exam Results Announced	Number of Graduates in Calendar Year	Number of Graduates Taking Exam	Number Who Passed Exam		Passage Rate
		N/A	N/A	N/A	N/A	N/A
		N/A	N/A	N/A	N/A	N/A

Licensure examination passage data is not available from the state agency administering the examination. We are unable to collect date from graduates.

Student's Initials:	Date:	
Initial only after you l	have had sufficien	nt time to read and understand the information.

OR

Calendar Year	Number of Graduates in	Number of Graduates	Number Who Passed First	Number Who Failed First	Passage Rate
	Calendar Year	Taking Exam	Available Exam Exam	Available Exam	
2019	0	0	0	0	0
2020	0	0	0	0	0

Licensure examination passage data is not available from the state agency administering the examination. We are unable to collect date from graduates.

Student's Initials:	Date:	
Initial only after y	ou have had sufficient tim	ne to read and understand the information.

Published: January 1, 2020

Page 4 of 9



5959 Topanga Cyn Blvd. 110 Woodland Hills, CA 91367 | 818-347-9400 | www.niu-college.com

Salary and Wage Information (includes data for the two calendar years prior to reporting)

Annual salary and wages reported for graduates employed in the field.

Calendar Year	Graduates Available for Employment	Graduates Employed in Field	-	•	\$40,001 - \$45,000	•	No Salary Information Reported
2019	5	4	2	1	0	0	1
2020	4	4	0	3	1	0	

A list of sources used to substantiate salary disclosures is available from the school.

Student's Initials:	Date:	
Initial only after you ha	e had sufficient time to read and understand the inform	nation.
	Cost of Educational Program	
	m for students completing on-time in 2020: \$5,683.00 Adding program is not completed on-time.	ditional
	Date: e had sufficient time to read and understand the inforn	mation

Federal Student Loan Debt

Most recent three	The percentage of	The average amount of	The percentage of
year cohort default	enrolled students in	federal student loan debt	graduates in 2020
rate, as reported by	2020 receiving federal	of 2020 graduates who	who took out
the United State	student loans to pay	took out federal student	federal student
Department of	for this program.	loans at this institution.	loans to pay for this
Education. ¹			program.
7.3	0	0	0

¹The percentage of students who defaulted on their federal student loans is called the Cohort Default Rate (CDR). It shows the percentage of this school's students who were more than 270 days (9 months) behind on their federal student loans within three years of when the first payment was due. This is the most recent CDR reported by the U.S. Department of Education.

Published: January 1, 2020

Page 5 of 9



5959 Topanga Cyn Blvd. 110 Woodland Hills, CA 91367 | 818-347-9400 | www.niu-college.com

Student's Initials:	Date:		
Initial only after you have h	ad sufficient time to read and un	derstand the information.	
	•	nt loans. This institution does not meet the participate in federal student aid programs.	U.S.
Student's Initials	Data		
Initial only after you have h	_Date: ad sufficient time to read and un	derstand the information.	
	placement rates, starting salaries,	or license exam passage rates, this fact she	-
may be directed to the Bure	au for Private Postsecondary Edu	hat have not been satisfactorily answered by cation at 2535 Capitol Oaks Drive, Suite 400 370-7589 or by fax (916) 263-1897.	
Student Name - Print			
Student Signature		Date	
School Official		Date	

Published: January 1, 2020

Page 6 of 9

NIU

NIU COLLEGE

5959 Topanga Cyn Blvd. 110 Woodland Hills, CA 91367 | 818-347-9400 | www.niu-college.com

Definitions

- "Number of Students Who Began the Program" means the number of students who began a program who were scheduled to complete the program within 100% of the published program length within the reporting calendar year and excludes all students who cancelled during the cancellation period.
- "Students Available for Graduation" is the number of students who began the program minus the number of students who have died, been incarcerated, or been called to active military duty.
- "Number of On-time Graduates" is the number of students who completed the program within 100% of the published program length within the reporting calendar year.
- "On-time Completion Rate" is the number of on-time graduates divided by the number of students available for graduation.
- "150% Graduates" is the number of students who completed the program within 150% of the program length (includes on-time graduates).
- "150% Completion Rate" is the number of students who completed the program in the reported calendar year within 150% of the published program length, including on-time graduates, divided by the number of students available for graduation.
- "Graduates Available for Employment" means the number of graduates minus the number of graduates unavailable for employment.
- "Graduates Unavailable for Employment" means the graduates who, after graduation, die, become incarcerated, are called to active military duty, are international students that leave the United States or do not have a visa allowing employment in the United States, or are continuing their education in an accredited or bureau-approved postsecondary institution.
- "Graduates Employed in the Field" means graduates who beginning within six months after a student completes the applicable educational program are gainfully employed, whose employment has been reported, and for whom the institution has documented verification of employment. For occupations for which the state requires passing an examination, the six months period begins after the announcement of the examination results for the first examination available after a student completes an applicable educational program.
- "Placement Rate Employed in the Field" is calculated by dividing the number of graduates gainfully employed in the field by the number of graduates available for employment.
- "Number of Graduates Taking Exam" is the number of graduates who took the first available exam in the reported calendar year.

Published: January 1, 2020

Page 7 of 9



5959 Topanga Cyn Blvd. 110 Woodland Hills, CA 91367 | 818-347-9400 | www.niu-college.com

- "First Available Exam Date" is the date for the first available exam after a student completed a program.
- "Passage Rate" is calculated by dividing the number of graduates who passed the exam by the number of graduates who took the reported licensing exam.
- "Number Who Passed First Available Exam" is the number of graduates who took and passed the first available licensing exam after completing the program.
- "Salary" is as reported by graduate or graduate's employer.
- "No Salary Information Reported" is the number of graduates for whom, after making reasonable attempts, the school was not able to obtain salary information.


Published: January 1, 2020

Page 8 of 9



5959 Topanga Cyn Blvd. 110 Woodland Hills, CA 91367 | 818-347-9400 | www.niu-college.com

STUDENT'S RIGHT TO CANCEL



Published: January 1, 2020

Page 9 of 9